

NOVOHALL Rotary Sensor Touchless

RFX-6900

Heavy Duty CANopen

**Mobile Applications** 











### **Special Features**

- Very robust design for extreme environments
- Touchless hall technology
- Electrical range up to 360°, in one and multi-channel version
- 2 part design, mechanically decoupled
- Enhanced corrosion protection due to anodized aluminum housing, salt spray resistant
- Excellent linearity
- High resolution to 14 bits
- Absolutely impermeable to splash-water IP69K
- High temperature resistance
- For highest EMC requirements such as ISO pulses and interference fields according to ISO 11452 and ECE directive

# **Applications**

- Position measurement in steering systems
- Pivotable vehicle bracings
- Transport systems with several steered axes
- Construction and agricultural machinery

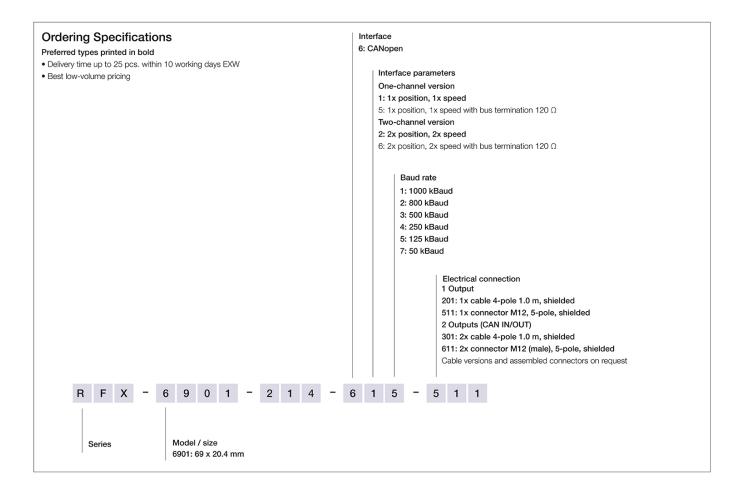
The angle sensor RFX-6900 is designed for use in mobile applications under extreme environmental conditions. The sensor is suitable for a continuously ambitous operating.

The two-part design consisting of sensor and magnetic position marker offers great flexibility when mounting. The absence of shaft and bearing makes the assembly much less sensitive to axial and radial application tolerances - separate couplings are obsolete. Measurements can be made transmissively through any non-ferromagnetic material. The sensor is perfectly suitable for use in harsh environmental conditions through the completely encapsulated electronics.

# Description Material Housing: aluminium AlMgSi1, anodized, salt spray resistant Mounting With 3 screws M4, screw-in depth 7 mm min. Fastening torque of mounting 250 ± 50 Ncm Electrical connection Cable with cable screw connection, 4x 0.5 mm² (AWG 20), TPE, shielded / Connector M12x1, A-coded Mechanical Data Dimensions See dimension drawing Mechanical travel continuous Weight approx. 200 g

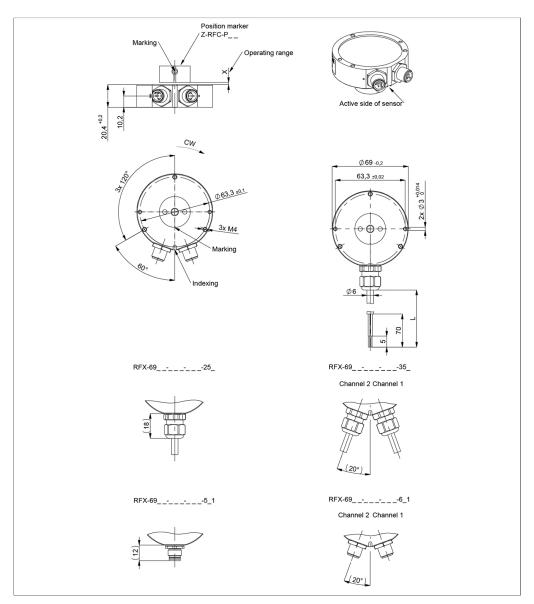


# Ordering Specifications





# Drawing



CAD data see www.novotechnik.de/en/download/caddata/



When the marking of the position marker is pointing towards the electrical outlet or to the indexing, the sensor output is near the electrical center position (index position).



# **Technical Data**



Туре	RFX-69214-6	
	CANopen	
Measured variables	Position and speed	
Measuring range	360°	
Measuring range speed	0 1600 rpm	
Number of channels	1/2	
Protocol	CANopen protocol to CiA DS-301 V4.2.0, Device profile DS-406 V3.2 Encoder Class C2, LSS services to CiA DS-305 V1.1.2	
Programmable parameters	Position, speed, cams, working areas, rotating direction, scale, offset, node ID, baud rate	
Node ID	1 127 (default 127)	
Baud rate	50 1000 kBaud	
Update rate (output)	1 kHz	
Resolution	14 bits	
Resolution speed	360°/2^14 ≈ 0.022°/ms	
Independent linearity	≤ ±0.5 %FS	
Repeatability	≤±0.1°	
Hysteresis	≤±0.1°	
Temperature error	±0.2 %FS	
Supply voltage Ub	12/24 VDC (8 34 VDC)	
Current consumption at Power-on	≤ 50 mA	
Power drain w/o load	< 0.4 W	
Overvoltage protection	45 VDC (permanent)	
Polarity protection	yes (supply lines)	
Short circuit protection	yes (output vs. GND and supply voltage up to 40 VDC)	
Insulation resistance (500 VDC)	≥ 10 MΩ	
Bus termination internal	120 $\Omega$ (optionally)	
Environmental Data		
Max. operational speed	Mechanically unlimited	
Vibration IEC 60068-2-6	20 g, 5 2000 Hz, Amax = 0.75 mm	
Shock IEC 60068-2-27	50 g, 6 ms	
Protection class DIN EN 60529	IP67 / IP69K (connector M12: IP67)	
Operating temperature	-40 +105°C	
Functional safety	If you need assistance in using our products in safety-related systems, please contact us	
MTTF (IEC 60050)	413 years (one-channel) or 303 years (two-channel, per channel)	
Traceability	Serial number on type labeling: production batch of the sensor assembly and relevant sensor components	
Conformity/Approval	CE, UKCA, E1 see https://www.novotechnik.de/en/downloads/certificates/declarations-of-conformity-eu/uk	
	WEEE see https://www.novotechnik.de/en/downloads/certificates/eu-directive-weee/	
EMC Compatibility		
SO 10605 ESD (Handling/Component)	8 kV	
SO 11452-2 Radiated HF-fields	100 V/m	
SO 11452-5 Radiated HF-Fields, stripline	200 V/m	
CISPR 25 Radiated emission	Level 4	
SO 7637-2 Pulses on supply lines	(1, 2a, 2b, 3a, 3b, 4, 5) Level 3	
SO 7637-3 Pulses on output lines	Level 4	
EN 13309 Construction machinery		
EN 13309 Construction machinery Emission/Immunity E1	acc. to ECE-R10	

FS = Full scale: Signal span according to electrical measuring range



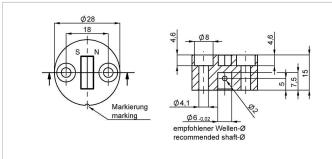
# Connection Assignment

Signal	Cable	Connector
	code 2/3	code 5/6
Supply voltage Ub	BN	Pin 2
GND	WH	Pin 3
CAN_H	GN	Pin 4
CAN_L	YE	Pin 5
CAN_SHLD	Shield	Pin 1
	Connect cable shielding to GND	









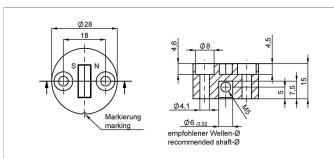
Position marker for frontal fixation with 2 cylinder head screws M4x20 (with screw lock) or with locking pin (both included in delivery).

Material PF

Max. permitted ± 3 mm radial offset

Operating temp. -40 ... +125°C P/N Pack. unit [pcs] 400005661 400056080 25





### Z-RFC-P08

Position marker for fixation with threaded pin M5

(included in delivery).

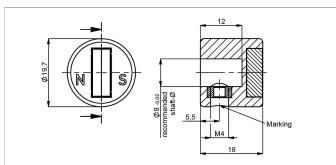
PF Material Max. permitted ± 3 mm

radial offset

Operating temp. -40 ... +125°C Pack. unit [pcs] P/N

400056070 400056084 25





# Z-RFC-P23

Position marker for fixation with threaded pin M4

(included in delivery)

Caution: For orientation of the output characteristic please follow the user manual of

the position marker!

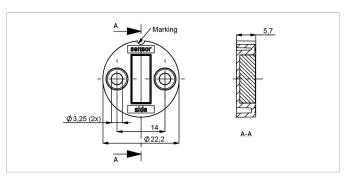
Material PA6-GF Max. permitted ± 3 mm

radial offset

Operating temp. -40 ... +125°C P/N Pack. unit [pcs]

400056074 400056085





# Z-RFC-P31

Position marker for frontal fixation with 2 cylinder


screws M3x8 (included in delivery). Material PBT-GF Max. permitted ± 3 mm

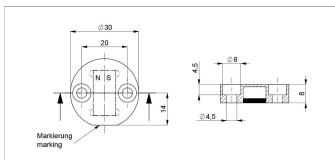
radial offset

-40 ... +125°C

Operating temp. P/N Pack. unit [pcs] 400056088 400056089 25







# Z-RFC-P22

Position marker for frontal fixation with 2 cylinder head screws M4x20 (with screw lock, included in delivery).

Attention: Closed side of position marker faces the active side of sensor.

Material Aluminium, anodized

Max. permitted ± 4 mm

radial offset

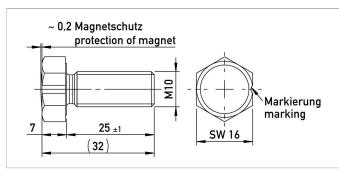
Operating temp. -40 ... +125°C

 P/N
 Pack. unit [pcs]

 400106735
 1

 400106736
 25





### Z-RFC-P18

Screw position marker M10 x 25 mm, similar

DIN 933, magnet potted

Material Aluminium, anodized

Max. permitted ± 3 mm

radial offset

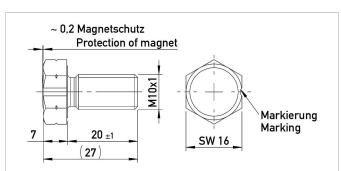
Operating temp. -40 ... +125°C

 P/N
 Pack. unit [pcs]

 400104756
 1

 400104757
 25





# Z-RFC-P28

Screw position marker M10x1 x 20 mm, similar

DIN 933, magnet potted

Material Aluminium, anodized Max. permitted ± 3 mm

radial offset

adial offset

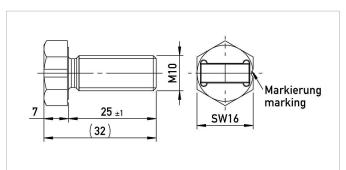
Operating temp. -40 ... +125°C

 P/N
 Pack. unit [pcs]

 400108462
 1

 400108463
 25





### Z-RFC-P20

Screw position marker M10 x 25 mm, similar

DIN 933

Material Aluminium, anodized

Max. permitted ± 3 mm

radial offset

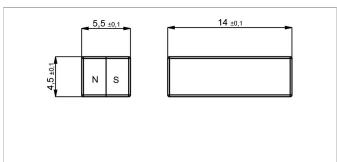
Operating temp. -40 ... +125°C

P/N Pack. unit [pcs]

400104758 1 400104759 25







# Z-RFC-P04

Magnet for direct application onto customer's shaft (see user manual).


We recommend mounting on non-magnetizable materials, otherwise the specified working distances will vary (e.g. reduction of approx. 20% with axial mounting on a magnetizable shaft).

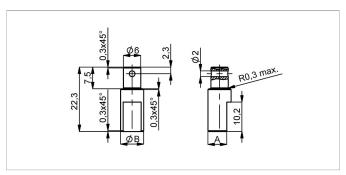
Max. permitted ± 3 mm

radial offset

Operating temp. -40 ... +125°C

P/N	Pack. unit [pcs]
400005659	1
400056082	50





# Z-RFC-S01/S02/S03

Shaft adapter for fixation at position marker Z-RFC-P02/P41 with locking pin

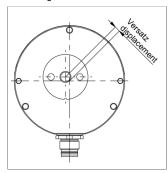
Material	Stainless steel 1.4305	
P/N	Туре	ØB / A [mm]
400056206	Z-RFC-S01	6 / 4.5
400056207	Z-RFC-S02	8 / 6.5
400056208	Z-RFC-S03	10 / 8.5



# Working Distances Position Markers [mm] - Redundant Versions

Z-RFC-P02 / P04 / P08	Z-RFC-P18 / P28	Z-RFC-P22
Z-RFC-P20 / P23 / P31		
0.3 3.5	0 2.5	2.6 7.3

# Lateral Magnet Offset



Lateral magnet offset will cause additional linearity error. The angle error, which is caused by radial displacement of sensor and position marker depends on the used position marker or magnet.

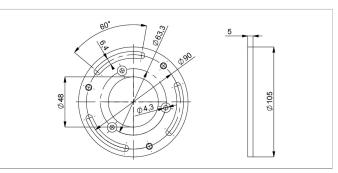
### Additional Linearity Error at Radial Displacement - One-channel Versions

Z-RFC-P02 / P04 / P08	Z-RFC-P18 / P28	Z-RFC-P22	
Z-RFC-P20 / P23 / P31			
0.5 mm: ±0.4°	0.5 mm: ±0.7°	1.0 mm: ±0.8°	
1.0 mm: ±1.1°	1.0 mm: ±1.3°	2.0 mm: ±1.8°	
2.0 mm: ±3.5°	2.0 mm: ±3.3°	4.0 mm; ±5.4°	
Additional Linearity Error at Radial Displac		4.011111. 20.4	
		Z-RFC-P22	
Additional Linearity Error at Radial Displac	ement - Redundant Versions		
Additional Linearity Error at Radial Displac Z-RFC-P02 / P04 / P08	ement - Redundant Versions		
Additional Linearity Error at Radial Displac Z-RFC-P02 / P04 / P08 Z-RFC-P20 / P23 / P31	rement - Redundant Versions Z-RFC-P18 / P28	Z-RFC-P22	



# **Sensor Mounting**





### Z-RFX-M01

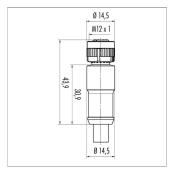
Mounting plate for adjustable mounting on screw-hole circle 90 mm. Assembly material (3x countersink screws) included in delivery

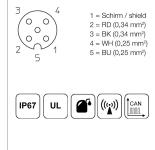
Material Aluminium, anodized	
P/N	Туре
400104278	Z-RFX-M01



# Connector System M12







# EEM-33-41/43

M12x1 Mating female connector, 5-pin, straight, A-coded, with molded cable, IP67, shielded, open ended, CAN-Bus

Plug housing PUR

Cable sheath PUR,  $\emptyset = 7.2$  mm,

-25 ... +85°C (fixed)

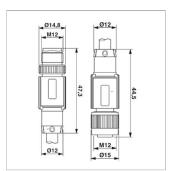
Lead wires PP, 2x0.25 mm²+2x0.34 mm²

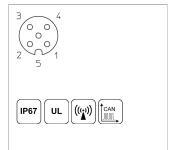
 P/N
 Type
 Length

 400056141
 EEM-33-41
 2 m

 400056143
 EEM-33-43
 10 m







### EEM-33-52

M12x1 Mating female/male connector, 5-pin, straight, A-coded, with molded cable, IP67, shleided (shield on knurl), CAN-Bus

Plug housing PUR

Cable sheath PUR,  $\emptyset = 6.7$  mm,

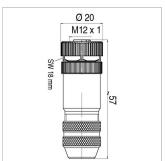
-25 ... +90°C (plug/socket) -20 ... +80°C (cable) PE, 2x0.25 mm<sup>2</sup>+2x0.34 mm<sup>2</sup>

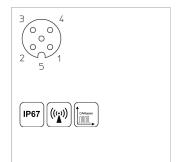
 Lead wires
 PE, 2x0.25 mm²+2x0.34 mr

 P/N
 Type
 Length

 400106373
 EEM-33-52
 5 m







### EEM-33-73

M12x1 Mating female connector, 5-pin, straight, A-coded, with coupling nut, screw termination, IP67, shieldable,

CAN bus

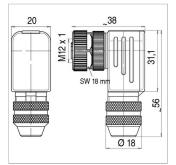
 Plug housing
 Metal, -40 ... +85°C

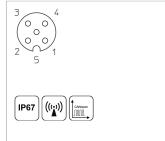
 For wire gauge
 6 ... 8 mm, max. 0.75 mm²

 P/N
 Type

 400005645
 EEM-33-73







# EEM-33-75

M12x1 mating female connector, 5-pin, angled, A-coded, with coupling nut, screw termination, IP67, shieldable, CAN bus, turning and fixing of contact carrier in 90° positions possible.

Plug housing Metal, -40 ... +85°C
For wire gauge 6 ... 8 mm, max. 0.75 mm²
P/N Type

 P/N
 Type

 400005646
 EEM-33-75







Very good Electromagnetic Compatibiliy (EMC) and shield systems



Very good resistance to oils, coolants and lubricants



Suited for applications in dragchains



UL - approved





Novotechnik Messwertaufnehmer OHG P.O.Box 4220 73745 Ostfildern (Germany) Horbstrasse 12 73760 Ostfildern (Germany) Phone +49 711 4489-0 Fax +49 711 4489-118 info@novotechnik.de www.novotechnik.de



© Nov 8, 2023