

NOVOHALL Rotary Sensor Touchless

RFC-4800 CANopen











Special Features

- Touchless hall technology
- Electrical range 360°
- 2 part design, mechanically decoupled
- High protection class IP67, IP68, IP69
- Resolution 14 bit
- Wear-free
- Temperature range -40 °C to +105 °C
- One and multi-channel versions
- Optimized for use in mobile applications with highest EMC requirements such as ISO pulses and high interferences to ISO 11452, exceeds E1 requirements
- Other configurations see separate data sheets

Applications

- Mobile working machines (industrial trucks, construction machinery, agricultural and forestry machinery)
- Marine applications

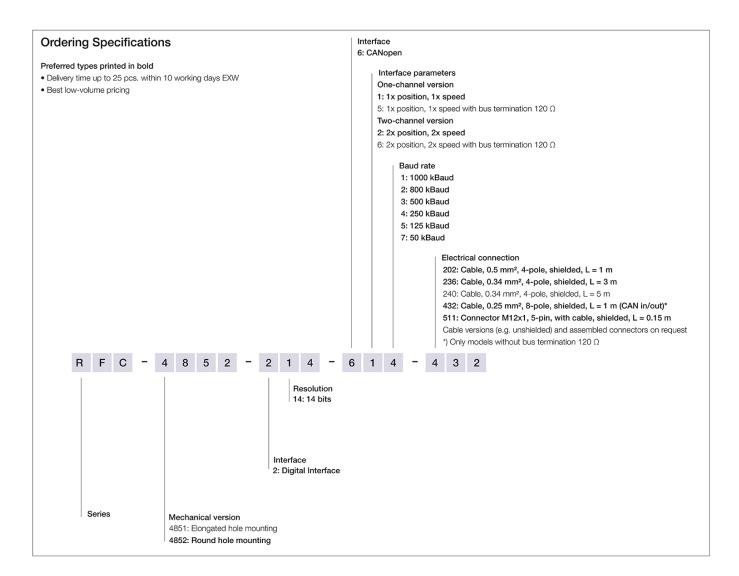
The 2 part design consisting of sensor and magnetic position marker offers great flexibility when mounting. The absence of shaft and bearing makes the assembly much less sensitive to axial and radial application tolerances - separate couplings are obsolete. Measurements can be made transmissively through any non-ferromagnetic material.

The sensor is perfectly suitable for use in harsh environmental conditions through the completely encapsulated electronics.

Description	
Material	Housing: high grade, temperature resistant plastic
Mounting	With 2 pan head screws M4x20 (included in delivery)
Fastening torque of mounting	250 Ncm
Electrical connection	Cable 2x 2x 0.34 mm² (AWG 22), TPE, shielded / Cable 4x 0.5 mm² (AWG 20), TPE, shielded / Cable 4x 2x 0.25 mm² (AWG 24), TPE, shielded /
	Connector M12x1, A-coded with cable L = 0.15 m
Mechanical Data	
Dimensions	See dimension drawing
Mechanical travel	continuous
Weight (w/o connection)	approx. 50 g



Ordering Specifications

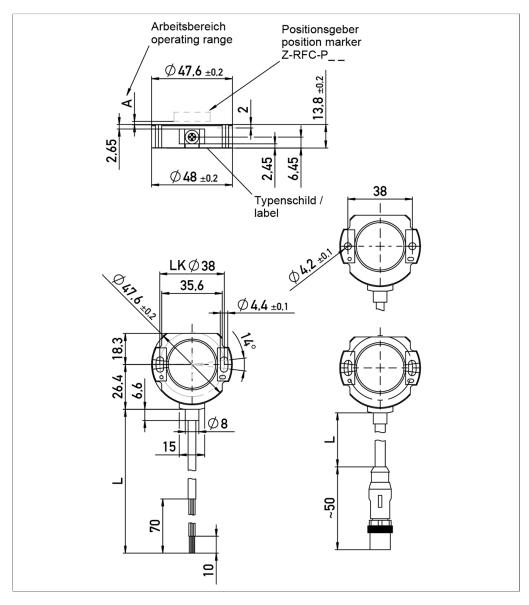


Accessories included in delivery

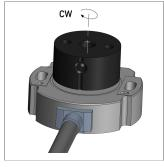
• 2x Pan head screws M4x20



Drawing



CAD data see www.novotechnik.de/en/download/caddata/



When the marking of the position marker is pointing towards the cable, the sensor output is near the electrical center position (index position).



Technical Data



Туре	RFC-48214-6			
	CANopen			
Measured variables	Position and speed			
Measuring range	360°			
Measuring range speed	0 1600 rpm			
Number of channels	1/2			
Protocol	CANopen protocol to CiA DS-301 V4.2.0, Device profile DS-406 V3.2 Encoder Class C2, LSS services to CiA DS-305 V1.1.2			
Programmable parameters	Position, speed, cams, working areas, rotating direction, scale, offset, node ID, baud rate			
Diagnosis	activated (in case of error, output signal is outside of the plausible signal range)			
Node ID	1 127 (default 127)			
Baud rate	50 1000 kBaud			
Update rate (output)	1 kHz			
Resolution position (across 360°)	14 bits			
Resolution speed	360°/2^14 ≈ 0.022°/ms			
Independent linearity	≤±0.5 %FS			
Repeatability	≤±0.1°			
Hysteresis	≤±0.1°			
Temperature error	±0.2 %FS			
Supply voltage Ub	12/24 VDC (8 34 VDC)			
Current consumption at Power-on	≤ 50 mA			
Power drain w/o load	< 0.4 W			
Overvoltage protection	45 VDC (permanent)			
Polarity protection	yes (supply lines)			
Short circuit protection	yes (all outputs vs. GND and supply voltage up to 40 VDC)			
Insulation resistance (500 VDC)	≥ 10 MΩ			
Bus termination internal	120 Ω (optionally)			
Environmental Data				
Max. operational speed	Mechanically unlimited			
Vibration IEC 60068-2-6	20 g, 5 2000 Hz, Amax = 0.75 mm			
Shock IEC 60068-2-27	50 g, 6 ms			
Protection class DIN EN 60529	IP67 / IP68 / IP69, IP67 (connector M12)			
Operating temperature	-40 +105°C, -25 +85°C (connector M12)			
Life	Mechanically unlimited			
Functional safety	If you need assistance in using our products in safety-related systems, please contact us			
MTTF (IEC 60050)	843 years (one-channel) or 819 years (two-channel, per channel)			
Traceability	Serial number on type labeling: production batch of the sensor assembly and relevant sensor components			
Conformity/Approval	CE, UKCA see https://www.novotechnik.de/en/downloads/certificates/declarations-of-conformity-eu/uk			
	WEEE see https://www.novotechnik.de/en/downloads/certificates/eu-directive-weee/			
EMC Compatibility				
ISO 10605 ESD (Handling/Component)	8 kV			
ISO 11452-2 Radiated HF-fields	100 V/m			
ISO 11452-5 Radiated HF-Fields, stripline	200 V/m			
CISPR 25 Radiated emission	Level 3			
ISO 7637-2 Transient Emissions	Level 3			
ISO 7637-2 Pulses on supply lines	(1, 2a, 2b, 3a, 3b, 4, 5) Level 4			
ISO 7637-3 Pulses on output lines	Level 4			
Emission/Immunity	Exceeds E1 requirements			

FS = Full scale: Signal span according to electrical measuring range



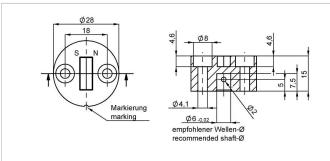
Connection Assignment

Signal	Cable	Cable	Connector
	code 2	code 4	code 5
Supply voltage Ub	WH	WH, RD	Pin 2
GND	BN	BN, BU	Pin 3
CAN_H	YE	YE, PK	Pin 4
CAN_L	GN	GN, GY	Pin 5
CAN_SHLD	Shield	Shield	Pin 1
	Connect cable shielding to GND		









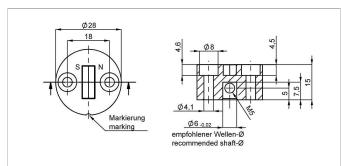
Position marker for frontal fixation with 2 cylinder head screws M4x20 (with screw lock) or with locking pin (both included in delivery).

Material PF Max. permitted ± 3 mm

radial offset

Operating temp. -40 ... +125°C P/N Pack. unit [pcs] 400005661 400056080 25





Z-RFC-P08

Position marker for fixation with threaded pin M5 (included in delivery).

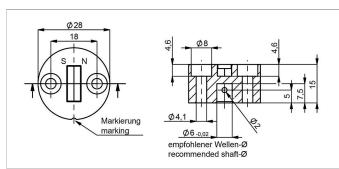
PF

Material Max. permitted ± 3 mm

radial offset

Operating temp. -40 ... +125°C Pack. unit [pcs] P/N 400056070 400056084 25





Z-RFC-P41

Position marker for frontal fixation with 2 cylinder head screws M4x20 (with screw lock) or with locking pin (both included in delivery).

Material

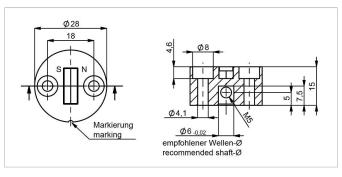
Max. permitted ± 3 mm

radial offset

Operating temp. -40 ... +125°C

P/N Pack. unit [pcs] 400105037 400105038 25





Position marker for frontal fixation with 2 cylinder head screws M4x20 (with screw lock) or with threaded pin M5 (both included in delivery). PF

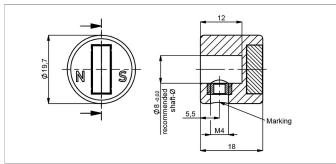
Material Max. permitted

± 3 mm radial offset

Operating temp. -40 ... +125°C P/N Pack. unit [pcs] 400105039







Position marker for fixation with threaded pin M4 (included in delivery)

Caution: For orientation of the output

characteristic please follow the user manual of

the position marker!

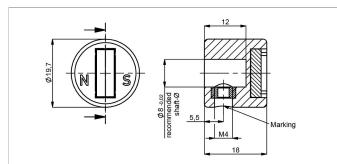
PA6-GF Material Max. permitted ± 3 mm

radial offset

Operating temp. -40 ... +125°C

P/N Pack. unit [pcs] 400056074 400056085 25





Z-RFC-P43

Position marker for fixation with threaded pin M4 (included in delivery)

Caution: For orientation of the output

characteristic please follow the user manual of


the position marker!

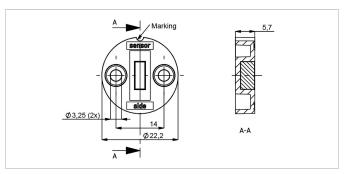
Material PA6-GF Max. permitted ± 3 mm

radial offset

-40 ... +125°C Operating temp.

Pack. unit [pcs] 400105041 400105042 25





Z-RFC-P30

Position marker for frontal fixation with 2 cylinder screws M3x8 (included in delivery).

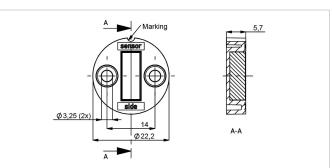
PBT-GF Max. permitted ± 1.5 mm

radial offset

Operating temp. -40 ... +125°C

P/N Pack. unit [pcs] 400056086 400056087





Position marker for frontal fixation with 2 cylinder

screws M3x8 (included in delivery).


PBT-GF Material Max. permitted ± 3 mm

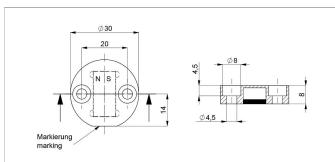
radial offset

Operating temp. -40 ... +125°C

P/N Pack. unit [pcs] 400056088 400056089







Z-RFC-P22

Position marker for frontal fixation with 2 cylinder head screws M4x20 (with screw lock, included in

Attention: Closed side of position marker faces the active side of sensor.

Material

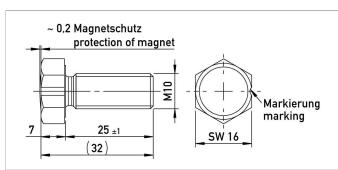
Aluminium, anodized ± 4 mm

Max. permitted radial offset

Operating temp. -40 ... +125°C

P/N Pack. unit [pcs] 400106735





Z-RFC-P18

400106736

Screw position marker M10 x 25 mm, similar

DIN 933, magnet potted

Material Aluminium, anodized

25

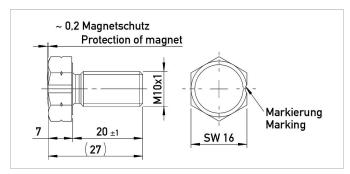
Max. permitted ± 3 mm

radial offset

Operating temp. -40 ... +125°C

P/N Pack. unit [pcs] 400104756 400104757 25





Z-RFC-P28

Screw position marker M10x1 x 20 mm, similar

DIN 933, magnet potted

Material Aluminium, anodized ± 3 mm

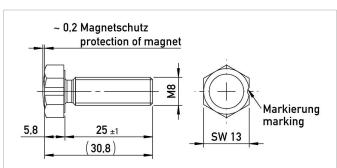
Max. permitted

radial offset

Operating temp. -40 ... +125°C

P/N Pack. unit [pcs] 400108462 400108463 25





Screw position marker M8 x 25 mm, similar DIN 933/ISO 4017, magnet potted Material Aluminium, anodized

Max. permitted ± 1.5 mm

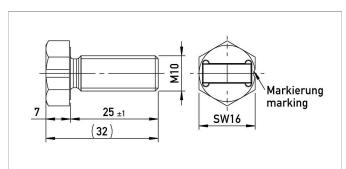
radial offset

Operating temp. -40 ... +125°C P/N Pack. unit [pcs]

400104754 400104755 25







Z-RFC-P20

Screw position marker M10 x 25 mm, similar

DIN 933

Material Aluminium, anodized

Max. permitted

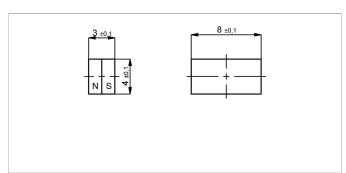
radial offset

Operating temp. -40 ... +125°C

P/N Pack. unit [pcs]

400104758 1 400104759 25





Z-RFC-P03

Magnet for direct application onto customer's shaft (see user manual).

We recommend mounting on non-magnetizable materials, otherwise the specified working distances will vary (e.g. reduction of approx. 20% with axial mounting on a magnetizable shaft).

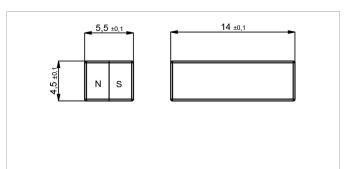
Max. permitted ± 1.5 mm

radial offset

Operating temp. -40 ... +125°C

P/N	Pack. unit [pcs]			
400005658	1			
400056081	50			





Z-RFC-P04

Magnet for direct application onto customer's shaft (see user manual).

We recommend mounting on non-magnetizable materials, otherwise the specified working distances will vary (e.g. reduction of approx. 20% with axial mounting on a magnetizable shaft).


Max. permitted \pm 3 mm

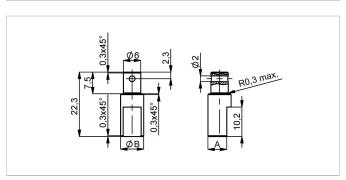
radial offset

 P/N
 Pac

 400005659
 1

 400056082
 50





Z-RFC-S01/S02/S03

Shaft adapter for fixation at position marker Z-RFC-P02/P41 with locking pin

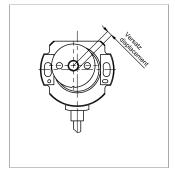
Material	Stainless steel 1.4305		
P/N	Туре	ØB / A [mm]	
400056206	Z-RFC-S01	6 / 4.5	
400056207	Z-RFC-S02	8 / 6.5	
400056208	Z-RFC-S03	10 / 8.5	



Working Distances Position Markers [mm] - One-channel Versions

•						
Z-RFC-P02 / P04 / P08	Z-RFC-P41 / P43 / P47	Z-RFC-P03 / P30	Z-RFC-P18 / P28	Z-RFC-P19	Z-RFC-P22	
Z-RFC-P20 / P23 / P31						
2.3 5	0 2.7	0.7 2.2	0 4.5	0 2.2	4.4 9.2	
Working Distances Position	n Markers [mm] - Redundant V					
Z-RFC-P02 / P04 / P08	Z-RFC-P41 / P43 / P47	Z-RFC-P03 / P30	Z-RFC-P18 / P28	Z-RFC-P19	Z-RFC-P22	
Z-RFC-P20 / P23 / P31						
1.9 4.5	0 2.3	0.3 1.8	0 4	0 1.7	4 8.8	

Lateral Magnet Offset



Lateral magnet offset will cause additional linearity error. The angle error, which is caused by radial displacement of sensor and position marker depends on the used position marker or magnet.

Additional Linearity Error at Radial Displacement - One-channel Versions

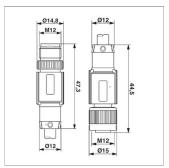
Z-RFC-P02 / P04 / P08	Z-RFC-P41 / P43 / P47	Z-RFC-P03 / P30	Z-RFC-P18 / P28	Z-RFC-P19	Z-RFC-P22
Z-RFC-P20 / P23 / P31					
0.5 mm: ±0.4°	0.5 mm: ±0.4°	0.5 mm: ±1.4°	0.5 mm: ±0.7°	0.5 mm: ±1.3°	1.0 mm: ±0.8°
1.0 mm: ±1.1°	1.0 mm: ±1.1°	1.0 mm: ±3.7°	1.0 mm: ±1.3°	1.0 mm: ±2.6°	2.0 mm: ±1.8°
2.0 mm: ±3.5°	2.0 mm: +3.5°	2.0 mm: -	2.0 mm: ±3.3°	2.0 mm: -	4.0 mm; ±5.4°

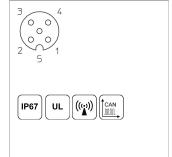
Z-RFC-P02 / P04 / P08	Z-RFC-P41 / P43 / P47	Z-RFC-P03 / P30	Z-RFC-P18 / P28	Z-RFC-P19	Z-RFC-P22	
Z-RFC-P20 / P23 / P31						
0.5 mm: ±0.7°	0.5 mm: ±0.7°	0.5 mm: ±2.5°	0.5 mm: ±1.1°	0.5 mm: ±2.3°	1.0 mm: ±1.1°	
1.0 mm: ±1.8°	1.0 mm: ±1.8°	1.0 mm: ±6.4°	1.0 mm: ±2°	1.0 mm: ±4.5°	2.0 mm: ±2.4°	
2.0 mm: ±5,2°	2.0 mm: ±5.2°	2.0 mm: -	2.0 mm: ±4.6°	2.0 mm: -	4.0 mm: ±6.7°	



Connector System M12







EEM-33-52

M12x1 Mating female/male connector, 5-pin, straight, A-coded, with molded cable, IP67, shielded (shield on knurl), CAN-Bus

Plug housing PUR

Cable sheath PUR, $\emptyset = 6.7$ mm,

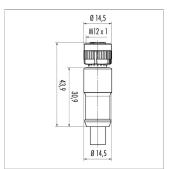
-25 ... +90°C (plug/socket) -20 ... +80°C (cable)

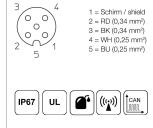
 Lead wires
 PE, 2x0.25 mm²+2x0.34 mm²

 P/N
 Type
 Length

 400106373
 EEM-33-52
 5 m







EEM-33-41/43

M12x1 Mating female connector, 5-pin, straight, A-coded, with molded cable, IP67, shielded, open ended, CAN-Bus

Plug housing PUR

Cable sheath PUR, $\emptyset = 7.2$ mm, $-25 \dots +85^{\circ}$ C (fixed)

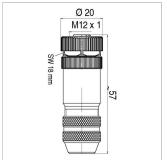
 Lead wires
 PP, 2x0.25 mm²+2x0.34 mm²

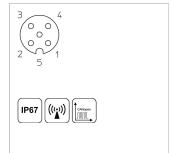
 P/N
 Type
 Length

 400056141
 EEM-33-41
 2 m

 400056143
 EEM-33-43
 10 m







EEM-33-73

M12x1 Mating female connector, 5-pin, straight, A-coded, with coupling nut, screw termination, IP67, shieldable,

CAN bus

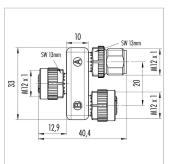
 Plug housing
 Metal, -40 ... +85°C

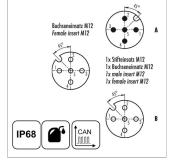
 For wire gauge
 6 ... 8 mm, max. 0.75 mm²

 P/N
 Type

 400005645
 EEM-33-73







EEM-33-45

M12x1 splitter / T-connector, 5-pin,
A-coded, IP68,1:1 connection,
female - male - female, CAN-Bus
Plug housing PUR, -25 ... +85°C

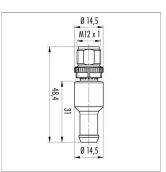
 P/N
 Type

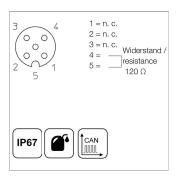
 400056145
 EEM-33-45



Connector System M12





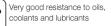


EEM-33-47

IP67 Protection class IP67 DIN EN 60529

IP68 Protection class IP68 DIN EN 60529













Connecting Options on request



M12 connector

- Customized lengths
- 3-, 4-, 6- and 8-pole versions
- Protection class IP68
- Ordering codes of standard versions see ordering specifications



Molex Mini Fit jr.

- Customized length and lead wires
- 3-, 4- and 6-pole versions
 On request



Tyco AMP Super Seal

- Pin- and bushing housing
- Customized lengths
- 3-, 4- and 6-pole versions
- Protection class IP67
- On request



- Molex Mini Fit jr.

 Customized length and lead wires

 3-, 4- and 6-pole versions



Deutsch DTM 04

- Pin- and bushing housing
 Customized lengths
 3-, 4- and 6-pole versions

- Protection class IP67
- On request



ITT Cannon Sure Seal connector

- Customized lengths
- 3-, 4- and 6-pole versions
- Protection class IP67





Novotechnik Messwertaufnehmer OHG P.O.Box 4220 73745 Ostfildern (Germany) Horbstrasse 12 73760 Ostfildern (Germany) Phone +49 711 4489-0 Fax +49 711 4489-118 info@novotechnik.de www.novotechnik.de



© Nov 8, 2023