

Project item
Please contact your local distributor or our technical support
Phone (+49) 711 4489-250
support@novotechnik.de

NOVOHALL Rotary Sensor Touchless

RFC-4800 Incremental Industrial









#### **Special Features**

- Touchless hall technology
- Electrical range 360°
- 2 part design, mechanically decoupled
- Wear-free
- High protection class IP67, IP68, IP69
- Resolution up to 12 bits
- Temperature range -40 °C to +85 °C
- For very high rotational speeds
- Other configurations see separate data sheets

### **Applications**

- Manufacturing Engineering (textile machinery, packaging machinery, sheet metal and wire machinery)
- Automation technology
- Medical Engineering

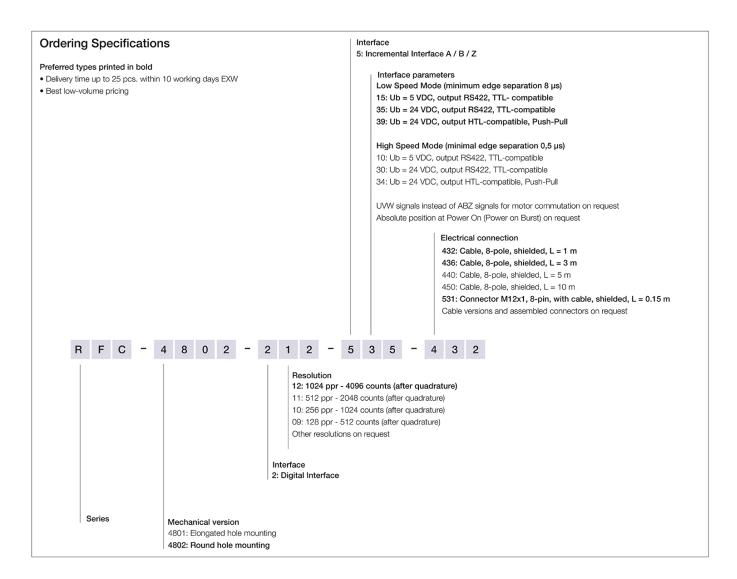
The 2 part design consisting of sensor and magnetic position marker offers great flexibility when mounting. The absence of shaft and bearing makes the assembly much less sensitive to axial and radial application tolerances - separate couplings are obsolete. Measurements can be made transmissively through any non-ferromagnetic material.

The sensor is perfectly suitable for use in harsh environmental conditions through the completely encapsulated electronics.

#### Description Material Housing: high grade, temperature resistant plastic Mounting With 2 pan head screws M4x20 (included in delivery) Fastening torque of mounting 250 Ncm Electrical connection Connector M12x1, A-coded with cable L = 0.15 m / Cable 4x 2x 0.25 mm<sup>2</sup> (AWG 24), TPE, shielded Mechanical Data See dimension drawing Dimensions Mechanical travel continuous Weight approx. 50 g



# Ordering Specifications

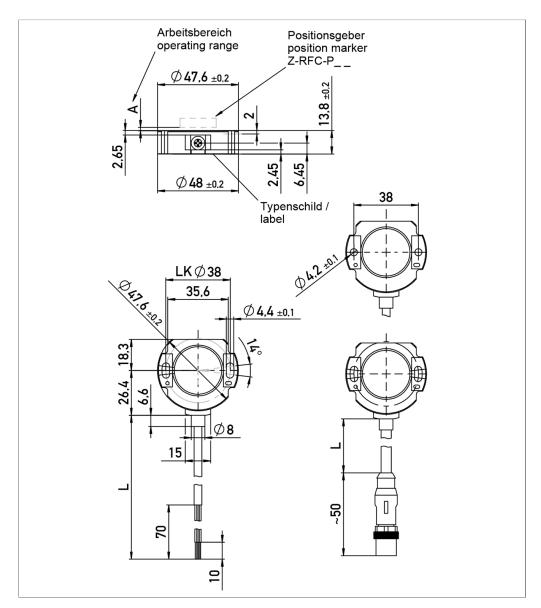


# Accessories included in delivery

• 2x Pan head screws M4x20



# Drawing



CAD data see www.novotechnik.de/en/download/caddata/



When the marking of the position marker is pointing away from the cable, the output is in the vicinity of the reference pulse (Z).

Rotational direction CW: A leads before B.



# **Technical Data**

Туре	RFC-48251	RFC-48253	RFC-48253		
	Supply voltage 5 VDC, TTL	Supply voltage 24 VDC, TTL	Supply voltage 24 VDC, HTL		
Measuring range	360°				
Protocol	A+ / A-, B+ / B-, Z+ / Z-				
Level	RS-422, TTL compatible	RS-422, TTL compatible HTL compatible, Push-Pull			
Length Z-pulse	90° electrical, distance between 2 edges A/B				
Pulses per revolution	1024 ppr (other resolutions see next page)				
Counts per revolution	4096 after quadrature				
Minimum edge separation	Low speed: 8 µs, high speed: 0.5 µs				
Max. operational speed	Low speed: 1800 rpm, high speed: 29000 rpm				
Min. input frequency of	Low speed: 32 kHz, high speed: 500 kHz				
counter input					
Independent linearity	typ. ±0.5 %FS				
Repeatability	≤ ±0.2°				
Hysteresis	≤ ±0.7°, lower hysteresis on request				
Temperature error	±0.375 %FS				
Supply voltage Ub	5 VDC (4.5 5.5 VDC)	24 VDC (18 30 VDC)	24 VDC (18 30 VDC)		
Current consumption w/o load	typ. 20 mA	typ. 10 mA	typ. 10 mA		
Polarity protection	yes (supply lines)				
Short circuit protection	yes (all outputs vs. GND and supply voltage)	yes (all outputs vs. GND)	yes (all outputs vs. GND and supply voltage)		
Ohmic load at outputs	≥ 120 Ω per channel A / B / Z	≥ 120 Ω per channel A / B / Z	≥ 750 Ω per channel A / B / Z		
Insulation resistance (500 VDC)	≥ 10 MΩ				
Environmental Data					
Max. operational speed	Low speed: 1800 rpm, high speed: 29000 rpm				
Vibration IEC 60068-2-6	20 g, 5 2000 Hz, Amax = 0.75 mm				
Shock IEC 60068-2-27	50 g, 6 ms				
Protection class DIN EN 60529	IP67 / IP68 / IP69 (connector M12: IP67)				
Operating temperature	-25 +85°C (connector M12), -40 +85°C				
Life	Mechanically unlimited				
Functional safety	If you need assistance in using our products in safety-related systems, please contact us				
MTTF (IEC 60050)	2086 years	1425 years	1425 years		
Traceability	Serial number on type labeling: production batch of the sensor assembly and relevant sensor components				
Conformity/Approval	CE, UKCA see https://www.novotechnik.de/en/downloads/certificates/declarations-of-conformity-eu/uk				
	WEEE see https://www.novotechnik.de/en/dov	vnloads/certificates/eu-directive-weee/			
EMC Compatibility					
EN 61000-4-2 ESD (contact/air discharge)	4 kV, 8 kV				
EN 61000-4-3 Electromagnetic fields (RFI)	10 V/m				
EN 61000-4-4 Fast transients (burst)	1 kV				
EN 61000-4-6 Cond. disturbances (HF fields	) 10 V eff.				
EN 61000-4-8 Magnetic fields	30 A/m				
EN 55016-2-3 Radiated disturbances	Industrial and residential area				

 $\mathsf{FS} = \mathsf{Full}$  scale: Signal span according to electrical measuring range



## Connection Assignment

Connector	Cable
code 5	code 4
Pin 1	WH
Pin 2	BN
Pin 3	GN
Pin 4	YE
Pin 5	GY
Pin 6	PK
Pin 8	RD
Pin 7	BU
	code 5 Pin 1 Pin 2 Pin 3 Pin 4 Pin 5 Pin 6 Pin 8




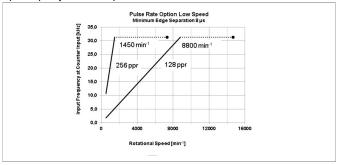



# **Technical Data**

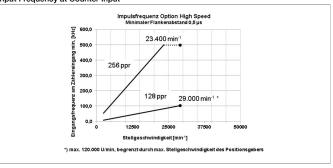
# Protocol pulse width edge separation A B Z width reference pulse Position

# angle sensor customer application A B Z GND (OV)









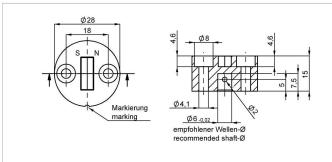
Electrical Data for various Resolutions					
Pulses per revolution	1024	512	256	128	ppr
Counts per revolution	4096	2048	1024	512	
Option Low Speed					
Minimum edge separation	8				μs
Min. input frequency of counter input	32	32	32*	32*	kHz
Max. operational speed	1.800	3.600	7.200	14.400	rpm
Option High Speed					
Minimum edge separation	0,5				μs
Min. input frequency of counter input	500	500	500*	105*	kHz
Max. operational speed	29.000	١,			rpm
	higher speeds on request				

<sup>\*)</sup> The requirement for the minimum input frequency of counter input is reduced at lower speed (see charts)



# **Position Markers**





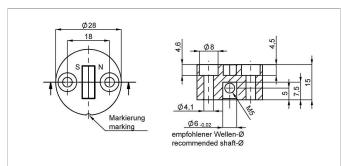
Position marker for frontal fixation with 2 cylinder head screws M4x20 (with screw lock) or with locking pin (both included in delivery).

Material PF Max. permitted ± 3 mm

radial offset Operating temp. -40 ... +125°C

P/N Pack. unit [pcs] 400005661 400056080 25





#### Z-RFC-P08

Position marker for fixation with threaded pin M5

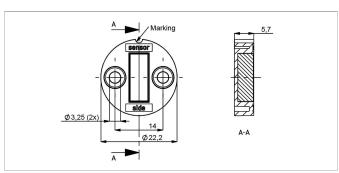
(included in delivery).

PF Material Max. permitted ± 3 mm radial offset

Operating temp. -40 ... +125°C Pack. unit [pcs] P/N

400056070 400056084 25





## Z-RFC-P31

Position marker for frontal fixation with 2 cylinder screws M3x8 (included in delivery).

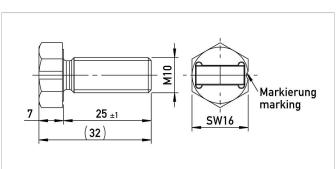
PBT-GF Max. permitted ± 3 mm

radial offset

Operating temp. -40 ... +125°C

P/N Pack. unit [pcs] 400056088 400056089 25





## Z-RFC-P20

Screw position marker M10 x 25 mm, similar DIN 933

Material Aluminium, anodized

Max. permitted ± 3 mm

radial offset

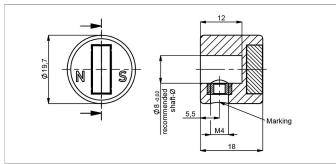
Operating temp. -40 ... +125°C

P/N Pack. unit [pcs] 400104758 400104759 25



# **Position Markers**





Position marker for fixation with threaded pin M4 (included in delivery)

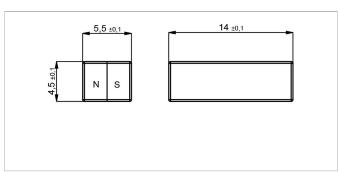
Caution: For orientation of the output characteristic please follow the user manual of the position marker!

Material PA6-GF Max. permitted ± 3 mm

radial offset Operating temp. -40 ... +125°C

P/N Pack. unit [pcs] 400056074 400056085 25





### Z-RFC-P04

Magnet for direct application onto customer's shaft (see user manual).

We recommend mounting on non-magnetizable materials, otherwise the specified working distances will vary (e.g. reduction of approx. 20% with axial mounting on a magnetizable shaft). Max. permitted ± 3 mm

radial offset

Operating temp. -40 ... +125°C

P/N	Pack. unit [pcs]
400005659	1
400056082	50



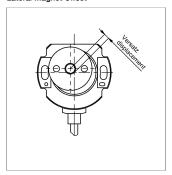
# **Position Markers**

Working Distances Position Markers [mm] - One-channel Versions

Z-RFC-P02 / P04 / P08 Z-RFC-P20 / P23 / P31

0 ... 1.4

### Lateral Magnet Offset



Lateral magnet offset will cause additional linearity error. The angle error, which is caused by radial displacement of sensor and position marker depends on the used position marker or magnet.

Additional Linearity Error at Radial Displacement - One-channel Versions

Z-RFC-P02 / P04 / P08

Z-RFC-P20 / P23 / P31

0.5 mm: ±0.4°

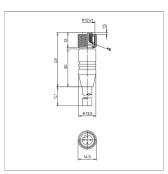
1.0 mm: ±0.7°

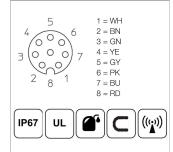
2.0 mm: ±2.2°



# **Connector System** M12







### EEM-33-86/90/92

M12x1 Mating female connector, 8-pin, straight, A-coded, with molded cable, shielded, IP67, open ended

Plug housing Cable sheath PUR, Ø = max. 8 mm, -25 ... +80°C (moved) -50 ... +80°C (fixed)

PP, 0.25 mm<sup>2</sup> Lead wires P/N Туре Length 400005629 EEM-33-86 2 m EEM-33-90 400005635 5 m EEM-33-92 400005637

IP67 Protection class IP67 DIN EN 60529





Very good Electromagnetic Compatibiliy (EMC) and shield systems



Very good resistance to oils, coolants and lubricants



Suited for applications in dragchains



UL - approved





# **Connecting Options** on request



#### M12 connector

- Customized lengths
- 3-, 4-, 6- and 8-pole versions
- Protection class IP68
- Ordering codes of standard versions see ordering specifications



#### Molex Mini Fit jr.

- Customized length and lead wires
- 3-, 4- and 6-pole versions
   On request



#### Tyco AMP Super Seal

- Pin- and bushing housing
- Customized lengths
- 3-, 4- and 6-pole versions
- Protection class IP67
- On request



- Molex Mini Fit jr.

   Customized length and lead wires

   3-, 4- and 6-pole versions



### Deutsch DTM 04

- Pin- and bushing housing
  Customized lengths
  3-, 4- and 6-pole versions

- Protection class IP67
- On request



# ITT Cannon Sure Seal connector

- Customized lengths
- 3-, 4- and 6-pole versions
- Protection class IP67
- On request





Novotechnik Messwertaufnehmer OHG P.O.Box 4220 73745 Ostfildern (Germany) Horbstrasse 12 73760 Ostfildern (Germany) Phone +49 711 4489-0 Fax +49 711 4489-118 info@novotechnik.de www.novotechnik.de



© Nov 8, 2023