


NOVOSTRICTIVE Transducer Touchless

TM1 Screw flange CANopen Industrial







Special Features

- Compact design for tight spaces
- Touchless magnetostrictive measurement technology
- Operating pressure up to 350 bar, peaks up to 450 bar
- Non-contacting position detection with ring-shaped position marker
- Unlimited mechanical life
- No velocity limit for position marker
- Absolute output
- Outstanding accuracy performance up to 0.04 %
- Wide range of supply voltage
- Optimized for use in industrial applications
- Other configurations see separate data sheets

Applications

- Manufacturing Engineering
- Level measurement
- Actuators

The absolute linear transducer TM1 enables a compact and cost-effective position measurement. It consists of a stainless steel flange welded to a pressure-resistant rod and can therefore be used under harsh environmental conditions.

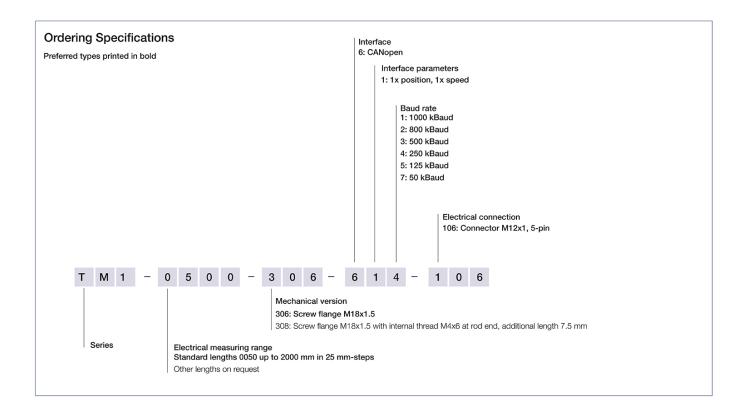
The magnetostrictive measuring technology offers excellent accuracy for measuring lengths up to 2000 mm.

The passive ring-shaped position marker allows a mechanically decoupled measurement.

Description Material	Flange: stainless steel 1.4307 / AISI 304L
	Flange cover: AlSiMgBi
	Rod: stainless steel 1.4571 / AISI 316Ti
	Sealing: O-ring NBR 90 SH A
Mounting	Screwed via thread M18x1.5
Electrical connection	Connector M12x1, A-coded
Mechanical Data	
Dimensions	See dimension drawing

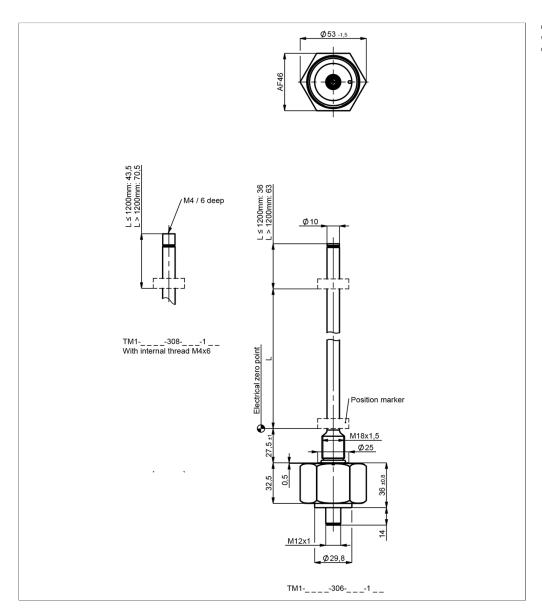


Ordering Specifications





Drawing



CAD data see www.novotechnik.de/en/download/caddata/



Technical Data



Туре	TM1306-6106	
	CANopen	
Measured variables	Position, speed and temperature	
Electrical measuring range (dim. L)	0 50 mm up to 0 2000 mm	
Measuring range speed	25 1000 mm/s	
Protocol	CANopen protocol to CiA DS-301 V4.2.0, Device profile DS-406 V3.2 Encoder Class C2, LSS services to CiA DS-305 V1.1.2	
Programmable parameters	Position, speed, cams, working areas, temperature, node ID, baud rate	
Node ID	1 127 (default 127)	
Baud rate	50 1000 kBaud	
Update rate (output)	1 kHz (internal measuring rate 0.5 kHz)	
Resolution	≤ 0.1 mm	
Resolution speed	2 mm/s	
Absolute linearity	≤ ±0.04 %FS (min. 300 µm)	
Tolerance of electr. zero point	±1 mm	
Repeatability	≤ ±0.1 mm	
Hysteresis	≤±0.1 mm	
Temperature error	≤ ±15 ppm/K (min. 0.01 mm/K)	
Supply voltage Ub	12/24 VDC (8 34 VDC)	
Supply voltage ripple	≤ 10% Ub	
Power drain w/o load	< 1.5 W	
Overvoltage protection	40 VDC (6 s)	
Polarity protection	yes (supply lines and outputs)	
Short circuit protection	yes (all outputs vs. GND and supply voltage)	
Insulation resistance (500 VDC)	≥ 10 MΩ	
Bus termination internal	w/o (internal load resistance 120 Ω on request)	
Environmental Data		
Max. operational speed	Mechanically unlimited	
Vibration IEC 60068-2-6	20 g, 10 2000 Hz, Amax = 0.75 mm	
Shock IEC 60068-2-27	100 g, 11 ms (single hit)	
Protection class DIN EN 60529	IP67	
Operating temperature	-40 +105°C	
Operating humidity	0 95 % R.H. (no condensation)	
Working pressure	≤ 350 bar	
Pressure peaks	≤ 450 bar	
Burst pressure	> 700 bar	
Life	Mechanically unlimited	
Functional safety	If you need assistance in using our products in safety-related systems, please contact us	
MTTF (IEC 60050)	391 years	
Traceability	Serial number on type labeling: production batch of the sensor assembly and relevant sensor components	
EMC Compatibility		
EN 61000-4-2 ESD (contact/air discharge)	4 kV, 8 kV	
EN 61000-4-3 Electromagnetic fields (RFI)	10 V/m	
EN 61000-4-4 Fast transients (burst)	1 kV	
EN 61000-4-6 Cond. disturbances (HF field	s) 10 V eff.	
EN 55016-2-3 Radiated disturbances	Industrial and residential area	

FS = Full scale: Signal span according to electrical measuring range



Connection Assignment

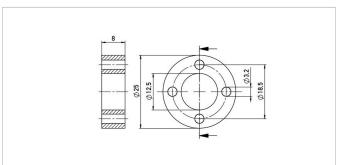
Signal	Connector
	code 106
Supply voltage Ub	Pin 2
GND	Pin 3
CAN_H	Pin 4
CAN_L	Pin 5
Do not connect	Pin 1
	Connect cable shielding to protection earth





Position Markers





Ring position marker for fixation with screws M3

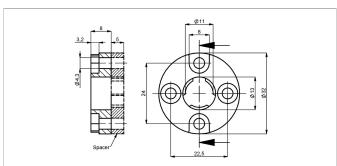
Material PA6-GF Weight approx. 12 g Operating temp. -40 ... +100°C Surface pressure max. 40 N/mm² Fastening torque max. 100 Ncm

of mounting

P/N Pack. unit [pcs]

400005697





Z-TH1-P19

Z-TH1-PD19 With spacer

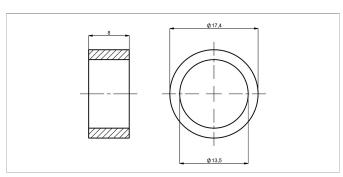
Ring position marker for fixation with screws M4,

optionally with or without spacer

PA6-GF, Spacer: POM-GF Material Weight approx. 14 g Operating temp. -40 ... +100°C Surface pressure max. 40 N/mm² Fastening torque max. 100 Ncm

Pack. unit P/N Spacer [pcs] 400005698 400107117 incl.





Z-TH1-P30

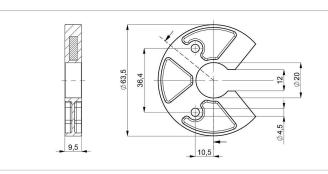
Ring position marker for mounting via lock

washer and retaining ring

Material NdFeB bonded (EP) Weight approx. 5 g Operating temp. -40 ... +100°C Surface pressure max. 10 N/mm² P/N Pack. unit [pcs]

400106139





U-shaped position marker for fixation with M4 screws

Caution: for dimension of electrical zero point please follow the user manual!

PA6-GF Operating temp. -40 ... +105°C Surface pressure max. 40 N/mm² Fastening torque max. 100 Ncm

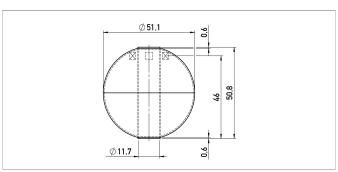
of mounting

Pack. unit [pcs] 400105076



Position Markers





Z-TH1-P32

Ball-type floating position marker

Material Stainless steel 1.4571

Weight approx. 42 g

Operating temp. -40 ... +100°C

Compression ≤ 40 bar

strength

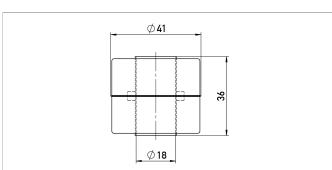
Density 720 kg/m³ Immersion depth 36.7 mm

in water

 P/N
 Pack. unit [pcs]

 400105703
 1





Z-TH1-P21

Oylinder floating position marker

Material Stainless steel 1.4404

Weight approx. 20 g

Operating temp. -40 ... +100°C

Compression ≤ 8 bar

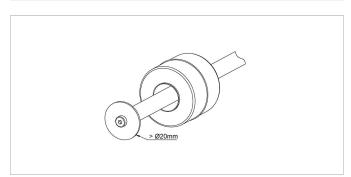
strength

Density 740 kg/m³ Immersion depth approx. 26.6 mm

in water

P/N Pack. unit [pcs]

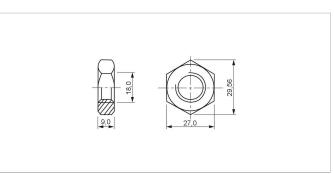
400056044



When using floating position markers, we recommend to secure the marker against loss with a washer at the rod end.

For this purpose, a sensor version with inner thread at the rod end is required (s. ordering code).





Z-TH1-M01

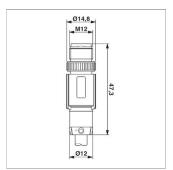
Lock nut ISO 8675, M18x1.5-A2

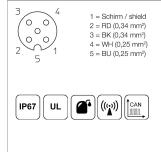
P/N	Pack. unit [pcs]
400056090	1



Connector System M12







EEM-33-49/50/51

M12x1 Mating female connector, 5-pin, straight, A-coded, with molded cable, IP67, shielded (shield on knurl), open ended Plug housing TPU

Piug nousing TPU

Cable sheath PUR, $\emptyset = 6.7$ mm, $-25 \dots +90^{\circ}\text{C (socket)}$ $-20 \dots +80^{\circ}\text{C (cable)}$

 Lead wires
 PE, 2x0.25 mm²+2x0.34 mm²

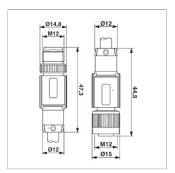
 P/N
 Type
 Length

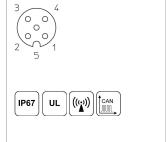
 400106368
 EEM-33-49
 2 m

 400106371
 EEM-33-50
 5 m

 400106372
 EEM-33-51
 10 m







EEM-33-52

M12x1 Mating female/male connector, 5-pin, straight, A-coded, with molded cable, IP67, shielded (shield on knurl), CAN-Bus Plua housina PUR

Plug housing PUR Cable sheath PUR,

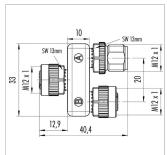
sheath PUR, \emptyset = 6.7 mm, -25 ... +90°C (plug/socket) -20 ... +80°C (cable)

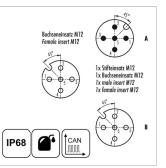
 Lead wires
 PE, 2x0.25 mm²+2x0.34 mm²

 P/N
 Type
 Length

 400106373
 EEM-33-52
 5 m







EEM-33-45

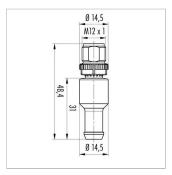
M12x1 splitter / T-connector, 5-pin, A-coded, IP68,1:1 connection, female - male - female, CAN-Bus

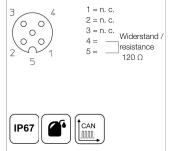
 Plug housing
 PUR, -25 ... +85°C

 P/N
 Type

 400056145
 EEM-33-45







EM 22 47

M12x1 terminating resistor, 5-pin, A-coded, IP67, 120 Ω resistance, CAN-Bus

Plug housing PUR, -25 ... +85°C

P/N Type

400056147 EEM-33-47



Protection class IP68 DIN EN 60529



Very good Electromagnetic Compatibiliy (EMC) and shield



Very good resistance to oils, coolants and lubricants



Suited for applications in dragchains



UL - approved



Page 8

IP68



Novotechnik Messwertaufnehmer OHG P.O.Box 4220 73745 Ostfildern (Germany) Horbstrasse 12 73760 Ostfildern (Germany) Phone +49 711 4489-0 Fax +49 711 4489-118 info@novotechnik.de www.novotechnik.de



© Jul 18, 2022