

NOVOHALL Rotary Sensor Non-contacting

RSX-7900

Heavy Duty 4 ... 20 mA

Mobile Applications













Special Features

- Very robust design for extreme environments
- High shaft load 300 N
- Non-contacting, magnetic encoder
- Measuring angles up to 360° in onee and multi-channel versions
- Enhanced corrosion protection due to anodized aluminum housing and stainless steel shaft, salt spray resistant
- Excellent linearity
- High resolution to 12 bit
- Unlimited mechanical rotation
- Absolutely impermeable to splash-water IP6K9K
- High temperature resistance
- Long life > 100 million movements, even in high vibration mounting positions
- For highest EMC requirements such as ISO pulses and interference fields according to ISO 11452 and ECE directive
- Suitable for use in safety-related applications according to ISO 13849

Applications

- Position measurement in steering systems
- Pivotable vehicle bracings
- Transport systems with several steered axes
- Construction and agricultural machinery

The angle sensor RSX-7900 is designed for use in mobile applications under extreme environmental conditions. The sensor is suitable for a continuously ambitous operating.

The robust full metal housing with a double ball bearing stainless steel shaft and a superior seal concept protects the sensor against various environmental influences.

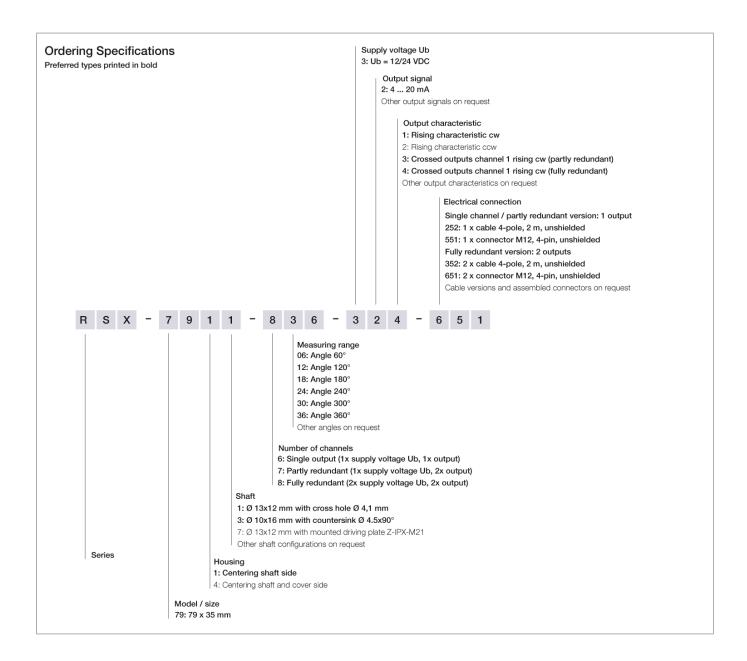
The high accuracy and reliability of the magnetic angle measurement are further features, particularly in safety-related applications. The robust but compact design allows direct mounting of the sensor without additional protective measures.

A variety of shaft versions allows guidance via lever arm or other driving elements.

Description			
Material	Housing: aluminium, anodized, AlMgSi1, salt spray resistant		
	Shaft: stainless steel X10CrNiS18-9 1.4305		
Mounting	With 4 screws M6, screw-in depth 15 mm min.		
Fastening torque of mounting	800 ± 100 Ncm		
Bearing	Double angular ball bearing		
Electrical connection	Connector M12x1, A-coded / Cable with cable screw connection, 4x 0.5 mm² (AWG 20), TPE, unshielded		
Mechanical Data			
Dimensions	See dimension drawing		
Mechanical travel	360° continuous		
Permitted shaft load	300 N (axial / radial)		
static or dynamic			
Torque	≤ 4 Ncm		
	Depending on the environmental temperature and standstill time, the necessary force for the inital operating of the shaft may increase		
Weight	approx. 500 g		

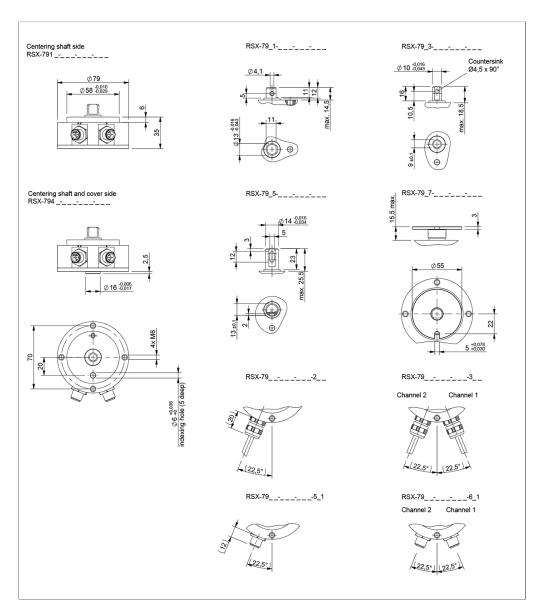


Ordering Specifications





Drawing



CAD data see www.novotechnik.de/en/download/caddata/



When the flattening of the shaft points towards the indexing hole, the sensor is near the electrical center position.



Technical Data

Туре	RSX-7932
Output signal	4 20 mA
Burden	≤ 250 Ω
Number of channels	1/2
Update rate	5 kHz
Measuring range	60°, 120°, 180°, 240°, 300°, 360°
Absolute linearity	Measuring range < 90°: ±2 %FS, Measuring range ≥ 90°: ±1 %FS
Interlinearity	Measuring range < 90°: ±4 %FS, Measuring range ≥ 90°: ±2 %FS
Resolution	12 bits
Repeatability	≤±0.2°
Hysteresis	typ. < ±0.1°
	Only measuring range 360°: typ. < 0.25° (lower hysteresis on request)
Temperature error	Measuring range < 90°: 200 ppm/K, Measuring range ≥ 90°: 160 ppm/K
Supply voltage Ub	12/24 VDC (9 34 VDC)
Current consumption w/o load	typ. 20 mA per channel (Ub = 24 V)
Polarity protection	yes (supply lines)
Short circuit protection	yes (vs. GND and supply voltage Ub)
Insulation resistance (500 VDC)	≥ 10 MΩ
Environmental Data	
Max. operational speed	50 rpm
Vibration IEC 60068-2-6	20 g, 5 2000 Hz, Amax = 0.75 mm
Shock IEC 60068-2-27	50 g, 6 ms
Protection class ISO 20653	IP67 / IP6K9K (connector M12: IP67)
Operating temperature	-40 +85°C
Life	> 100 Mio. movements
Functional safety	Suitable for safety-relevant applications according to ISO 13849 after customer validation.
	Further safety data (DCavg) and support for functional safety are available on request.
MTTF (IEC 60050)	461 years (per channel)
MTTFd (EN ISO 13849-1 parts count	923 years (per channel)
method, w/o load)	
	MTTF certificate s. https://www.novotechnik.de/en/downloads/certificates/mttfd-certificates/
Traceability	Serial number on type labeling: production batch of the sensor assembly and relevant sensor components
EMC Compatibility	
ISO 10605 ESD (Handling/Component)	8 kV / 15 kV
ISO 11452-2 Radiated HF-fields	100 V/m
ISO 11452-5 Radiated HF-Fields, stripline	200 V/m
CISPR 25 Radiated emission	Level 5
ISO 7637-2 Pulses on supply lines	(1, 2a, 2b, 3a, 3b, 4, 5) Level 4
ISO 7637-3 Pulses on output lines	Level 4
Emission/Immunity E1	acc. to ECE-R10

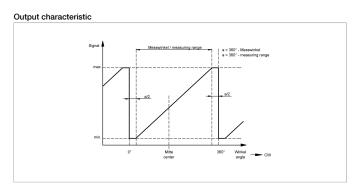
Connection Assignment


Oormicotton / toolgrinicht						
Signal	Connector	Cable	Connector	Cable	2x Connector	2x Cable
	code 5	code 2	code 5	code 2	code 6	code 3
	One-channel	One-channel	Partly redundant	Partly redundant	Fully redundant	Fully redundant
Supply voltage Ub 1	Pin 1	GN	Pin 1	GN	Channel 1 / Pin 1	Channel 1 / GN
GND 1	Pin 3	BN	Pin 3	BN	Channel 1 / Pin 3	Channel 1 / BN
Signal output 1	Pin 2	WH	Pin 2	WH	Channel 1 / Pin 2	Channel 1 / WH
Signal output 2	-	-	Pin 4	YE	Channel 2 / Pin 4	Channel 2 / YE
Supply voltage Ub 2	=	=	=	=	Channel 2 / Pin 1	Channel 2 / GN
GND 2	Ξ	=	=	=	Channel 2 / Pin 3	Channel 2 / BN
Not assigned	Pin 4	YE	-	-	Channel 1 / Pin 4	Channel 1 / YE
					Channel 2 / Pin 2	Channel 2 / WH

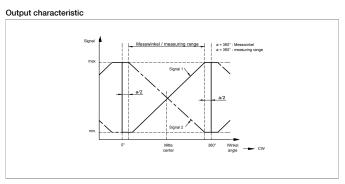


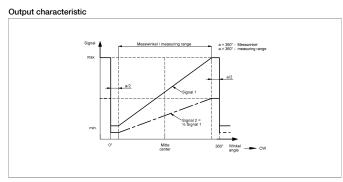


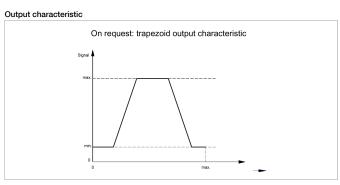
Technical Data Output Characteristics

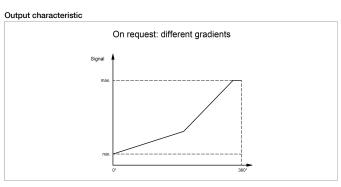


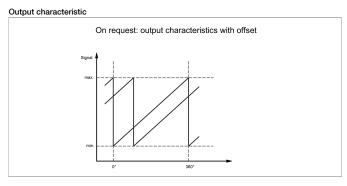


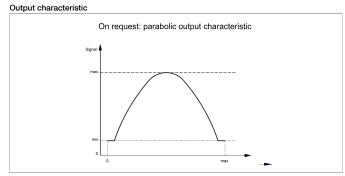








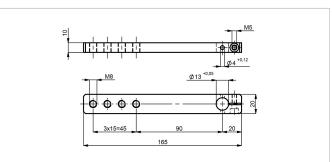






Sensor Mounting



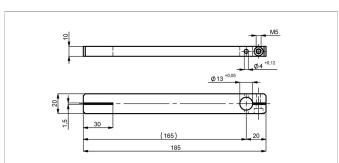


7-IPX-M01

Lever arm 165 x 20 mm for pivot head drive. Mounted to shaft D = 13 mm with locking pin and screw (both included in delivery)

Material Aluminium, anodized		
P/N	Туре	
400105430	Z-IPX-M01	




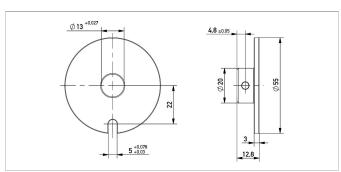


Z-IPX-M11

Lever arm 185 x 20 mm for lever arm drive, clamp connection on dimension 20 mm. Mounted to shaft D = 13 mm with locking pin and screw (both included in delivery)

iviateriai	Aluminium, anodized		
P/N	Туре		
400105431	Z-IPX-M11		






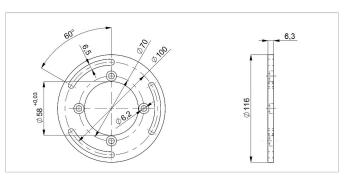
Z-IPX-M21

Driving plate D = 55 mm for lateral shaft drive with locking pin. Mounted to shaft D = 13 mm with locking pin (included in delivery)

Material Aluminium, anodized

Material	Aluminium, anodized		
P/N	Туре		
400105433	Z-IPX-M21		





Z-IPX-M31

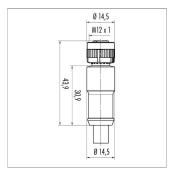
Mounting plate for adjustable mounting on screw-hole circle 100 mm. Assembly material (4 x cylinder head screws) included in delivery

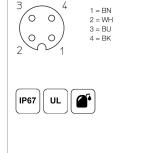
Material Aluminium, anodized			
P/N	Туре		
400105432	Z-IPX-M31		



Connector System M12







EEM-33-35/36/37

M12x1 Mating female connector, 4-pin, straight, A-coded, with molded cable, not shielded, IP67,

open ended

Plug housing

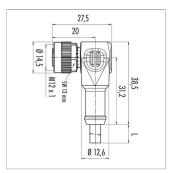
Cable sheath PUR, Ø = max. 6 mm,

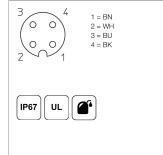
-40 ... +85°C (fixed)

Lead wires PP, 0.34 mm²

P/N	Туре	Length
400056135	EEM-33-35	2 m
400056136	EEM-33-36	5 m
400056137	EEM-33-37	10 m







EEM-33-38/39/40

M12x1 Mating female connector, 4-pin, angled, A-coded, with molded cable, not shielded, IP67, open ended

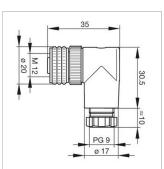
Plug housing

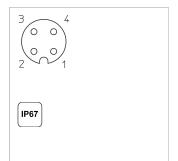
Cable sheath PUR, Ø = max. 6 mm, -40 ... +85°C (fixed)

PP, 0.34 mm²

P/N Туре Length 400056138 EEM-33-38 2 m 400056139 EEM-33-39 5 m 400056140 EEM-33-40 10 m







EEM-33-89

Lead wires

M12x1 Mating female connector, 4-pin, angled, A-coded, with coupling nut, screw termination, IP67, not shieldable Operating temp. -25 ... +90°C

PBT Plug housing

6 ... 8 mm, max. 0.75 mm² For wire gauge

P/N Туре 400005634 EEM-33-89

IP67 Protection class IP67 DIN EN 60529





Very good Electromagnetic Compatibiliy (EMC) and shield systems



Very good resistance to oils, coolants and lubricants



Suited for applications in dragchains



UL - approved





Novotechnik Messwertaufnehmer OHG P.O.Box 4220 73745 Ostfildern (Germany) Horbstrasse 12 73760 Ostfildern (Germany) Phone +49 711 4489-0 Fax +49 711 4489-118 info@novotechnik.de www.novotechnik.de



© Jan 29, 2021