

NOVOHALL Rotary Sensor Touchless RFE-3200 Mobile Applications









Special Features

- Touchless hall technology
- Electrical range 360°
- 2 part design, mechanically decoupled
- High protection class IP67, IP68, IP69K
- Resolution 14 bit
- Wear-free
- Temperature range -40 °C to +105 °C
- One and multi-channel versions
- Optimized for use in mobile applications with highest EMC requirements such as ISO pulses and high interferences to ISO 11452, exceeds E1 requirements
- Other configurations see separate data sheets

Applications

- Mobile working machines (industrial trucks, construction machinery, agricultural and forestry machinery)
- Marine applications

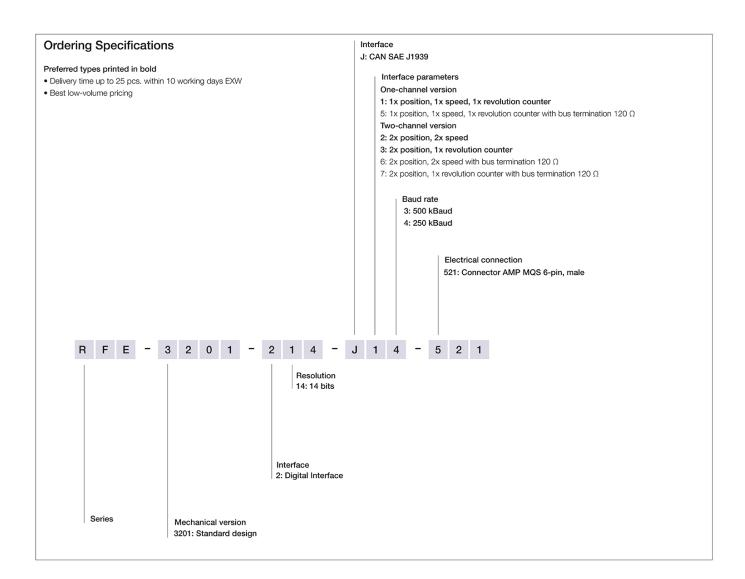
The 2 part design consisting of sensor and magnetic position marker offers great flexibility when mounting. The absence of shaft and bearing makes the assembly much less sensitive to axial and radial application tolerances - separate couplings are obsolete. Measurements can be made transmissively through any non-ferromagnetic material.

The sensor is perfectly suitable for use in harsh environmental conditions through the completely encapsulated electronics.

Description	
Material	Housing: high grade, temperature resistant plastic PBT GF30 with stainless steel inserts
Mounting	With 2 pan head screws M4x18 (included in delivery)
Fastening torque of mounting	max. 200 Ncm
Electrical connection	6-pin MQS-connector, code A, tinned contact according to drawing AMP-114-18063-126, Index A1 (Connector: AMP P/N 1-967616-1)
Mechanical Data	
Dimensions	See dimension drawing
Mechanical travel	continuous
Weight	approx. 50 g



Ordering Specifications

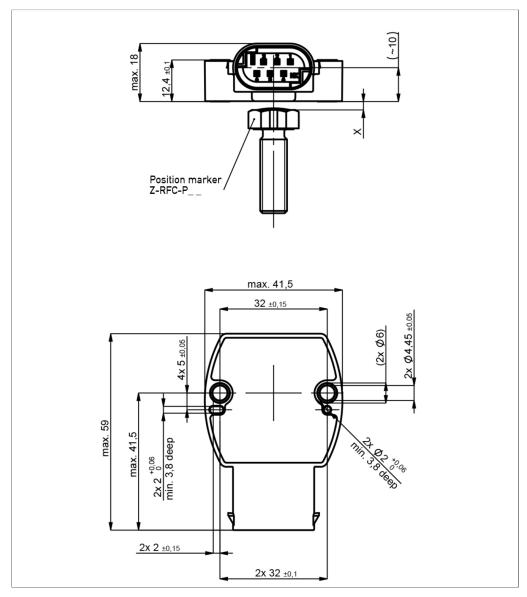


Accessories included in delivery

• 2x Pan head screws M4x18



Drawing



CAD data see www.novotechnik.de/en/download/caddata/



When the marking of the position marker points towards the connector, the sensor is near the electrical center position (index position).



Technical Data

Туре	RFE-32214-J
	CAN SAE J1939
Measured variables	Position, speed, revolution counter
Measuring range	360°
Measuring range speed	0 750 rpm
Number of channels	1/2
Protocol	CAN SAE J1939
Programmable parameters	Offset position, counting direction, averaging, baud rate, transmit mode, transmit cycle, source address, resolution position, resolution speed
Diagnosis	activated (in case of error, output signal is outside of the plausible signal range)
Node ID	128 247 (dynamic address claiming)
Baud rate	250, 500 kBaud
Update rate (output)	1 kHz
Resolution	14 bits
Resolution speed	0.055°/s 2,2°/s
Linearity	≤±0.5 %FS
Repeatability	≤ ±0.1°
Hysteresis	≤ ±0.1°
Temperature error	±0.2 %FS
Supply voltage Ub	12/24 VDC (8 34 VDC)
Current consumption at Power-on	≤ 50 mA
Power drain w/o load	< 0.4 W
Overvoltage protection	45 VDC (permanent)
Polarity protection	ves (supply lines)
Short circuit protection	yes (all outputs vs. GND and supply voltage up to 40 VDC)
Insulation resistance (500 VDC)	2 10 MΩ
Bus termination internal	120 Ω (optionally)
Environmental Data	120 st (optionally)
Max. operational speed	Mechanically unlimited
Vibration IEC 60068-2-6	20 q, 5 2000 Hz, Amax = 0.75 mm
Shock IFC 60068-2-27	50 a, 6 ms
Protection class ISO 20653	IP67 / IP68 / IP69K
Operating temperature	-40 +105°C
Life	Mechanically unlimited
Functional safety	If you need assistance in using our products in safety-related systems, please contact us
MTTF (IEC 60050)	843 years (one-channel) or 819 years (two-channel, per channel)
Traceability	Serial number on type labeling: production batch of the sensor assembly and relevant sensor components
Conformity/Approval	CE, UKCA see https://www.novotechnik.de/en/downloads/certificates/declarations-of-conformity-eu/uk
Comornity/Approval	WEEE see https://www.novotechnik.de/en/downloads/certificates/declarations-of-comornity-ed/dk
EMC Compatibility	WEEE See https://www.novotechnin.ue/en/downloads/centificates/eu-directive-weee/
ISO 10605 ESD (Handling/Component)	8 kV
ISO 11452-2 Radiated HF-fields	100 V/m
ISO 11452-4 BCI (Bulk current injection)	200 mA
CISPR 25 Radiated emission	Level 3
ISO 7637-2 Transient Emissions	Level 4
ISO 7637-2 Pulses on supply lines	(1, 2a, 2b, 3a, 3b, 4, 5) Level 4
ISO 7637-3 Pulses on output lines	(3a, 3b) Fast Level 2, Slow Level 4
ISO 16750 Pulses on supply lines	Starting profile Level 4 @12 V / Level 3 @24 V
Emission/Immunity	Exceeds E1 requirements

FS = Full scale: Signal span according to electrical measuring range



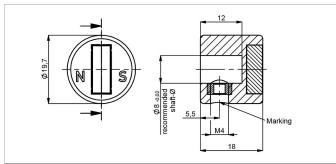
Connection Assignment

<u> </u>		
Signal	Connector	
	code 5	
Supply voltage Ub	Pin 1	
GND	Pin 2	
CAN_H	Pin 3, pin 6	
CAN_L	Pin 4, pin 5	









Position marker for fixation with threaded pin M4 (included in delivery)

Caution: For orientation of the output

characteristic please follow the user manual of

the position marker!

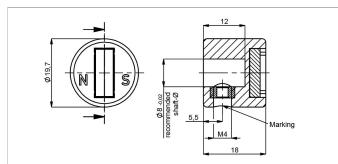
Material PA6-GF Max. permitted $\pm 3 \text{ mm}$

radial offset

Operating temp. -40 ... +125°C P/N Pack. unit [pcs]

400056074 400056085 25





Z-RFC-P43

Position marker for fixation with threaded pin M4 (included in delivery)

Caution: For orientation of the output

characteristic please follow the user manual of

the position marker!

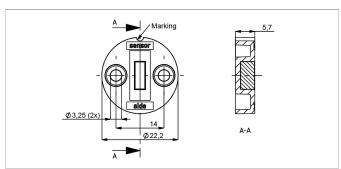
Material PA6-GF

Max. permitted ± 3 mm radial offset

Operating temp. -40 ... +125°C

P/N Pack. unit [pcs] 400105041 400105042 25





Z-RFC-P30

Position marker for frontal fixation with 2 cylinder

screws M3x8 (included in delivery).

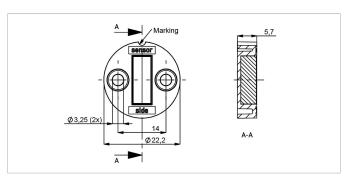
PBT-GF Max. permitted ± 1.5 mm

radial offset

Operating temp. -40 ... +125°C

P/N Pack. unit [pcs] 400056086 400056087





Position marker for frontal fixation with 2 cylinder

screws M3x8 (included in delivery).


Material PBT-GF Max. permitted ± 3 mm

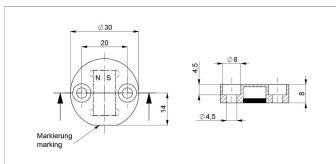
radial offset

Operating temp. -40 ... +125°C

P/N Pack. unit [pcs] 400056088 400056089







Z-RFC-P22

Position marker for frontal fixation with 2 cylinder head screws M4x20 (with screw lock, included in

Attention: Closed side of position marker faces the active side of sensor.

± 4 mm

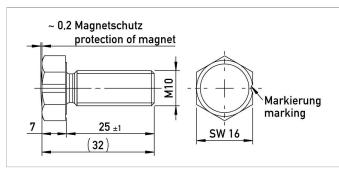
Material Aluminium, anodized

Max. permitted radial offset

Operating temp. -40 ... +125°C

P/N Pack. unit [pcs] 400106735 400106736 25





Z-RFC-P18

Screw position marker M10 x 25 mm, similar

DIN 933, magnet potted

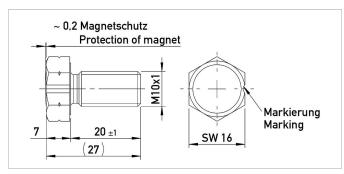
Material Aluminium, anodized

Max. permitted ± 3 mm radial offset

Operating temp. -40 ... +125°C

P/N Pack. unit [pcs] 400104756 400104757 25





Z-RFC-P28

Screw position marker M10x1 x 20 mm, similar

DIN 933, magnet potted

Material Aluminium, anodized ± 3 mm

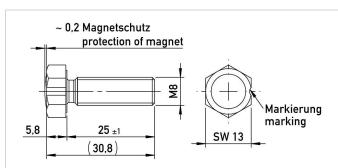
Max. permitted

radial offset

Operating temp. -40 ... +125°C

P/N Pack. unit [pcs] 400108462 400108463 25





Screw position marker M8 x 25 mm, similar DIN 933/ISO 4017, magnet potted Material Aluminium, anodized

Max. permitted ± 1.5 mm

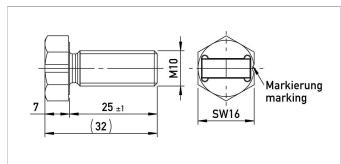
radial offset

Operating temp. -40 ... +125°C P/N Pack. unit [pcs]

400104754 400104755 25







Z-RFC-P20

Screw position marker M10 x 25 mm, similar

DIN 933

Material Aluminium, anodized

Max. permitted ± 3 mr

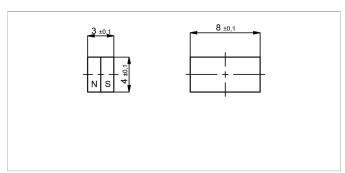
radial offset

Operating temp. -40 ... +125°C

P/N Pack. unit [pcs]

400104758 1 400104759 25





Z-RFC-P03

Magnet for direct application onto customer's shaft (see user manual).

We recommend mounting on non-magnetizable materials, otherwise the specified working distances will vary (e.g. reduction of approx. 20% with axial mounting on a magnetizable shaft).

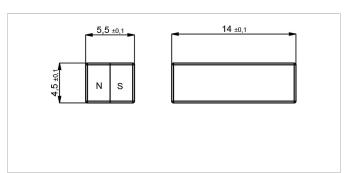
Max. permitted ± 1.5 mm

radial offset

Operating temp. -40 ... +125°C

P/N	Pack. unit [pcs]
400005658	1
400056081	50





Z-RFC-P04

Magnet for direct application onto customer's shaft (see user manual).

We recommend mounting on non-magnetizable materials, otherwise the specified working distances will vary (e.g. reduction of approx. 20% with axial mounting on a magnetizable shaft).

Max. permitted \pm 3 mm

radial offset

 Operating temp.
 -40 ... +125°C

 P/N
 Pack. unit [pcs]

 400005659
 1

 400056082
 50



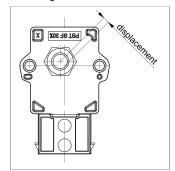
Working Distances Position Markers [mm] - One-channel Versions

Z-RFC-P03	Z-RFC-P04	Z-RFC-P18 / P28	8 Z-RFC-P19	Z-RFC-P20	Z-RFC-P22	Z-RFC-P23	Z-RFC-P30	Z-RFC-P31	Z-RFC-P43
0.4 1.9	2 4.7	0 4	0 1.8	2 4.7	4.1 8.9	2 4.7	0.4 1.9	2 4.7	0 2.4
Maddan Dista	and Desition Mad	our [mane] Dodgesda	-4 \/:						
Working Distar	nces Position Mark	ers [mm] - Redunda	nt Versions						
Working Distar	z-RFC-P04	zers [mm] - Redundar Z-RFC-P18 / P28		Z-RFC-P20	Z-RFC-P22	Z-RFC-P23	Z-RFC-P30	Z-RFC-P31	Z-RFC-P43

Lateral Magnet Offset

1.0 mm: ±1.8°

2.0 mm: ±5,2°



Lateral magnet offset will cause additional linearity error. The angle error, which is caused by radial displacement of sensor and position marker depends on the used position marker or magnet.

1.0 mm: ±6.4°

2.0 mm: -

Additional Linearity Error at Radial Displacement - One-channel Versions

1.0 mm: ±1.8°

2.0 mm: ±5.2°

Z-RFC-P02 / P04 / P08	Z-RFC-P41 / P43 / P47	Z-RFC-P03 / P30	Z-RFC-P18 / P28	Z-RFC-P19	Z-RFC-P22
Z-RFC-P20 / P23 / P31					
0.5 mm: ±0.4°	0.5 mm: ±0.4°	0.5 mm: ±1.4°	0.5 mm: ±0.7°	0.5 mm: ±1.3°	1.0 mm: ±0.8°
1.0 mm: ±1.1°	1.0 mm: ±1.1°	1.0 mm: ±3.7°	1.0 mm: ±1.3°	1.0 mm: ±2.6°	2.0 mm: ±1.8°
2.0 mm: ±3.5°	2.0 mm: ±3.5°	2.0 mm: -	2.0 mm: ±3.3°	2.0 mm: -	4.0 mm: ±5.4°
Additional Linearity Error a	t Radial Displacement - Redun	dant Versions			
Z-RFC-P02 / P04 / P08	Z-RFC-P41 / P43 / P47	Z-RFC-P03 / P30	Z-RFC-P18 / P28	Z-RFC-P19	Z-RFC-P22
Z-RFC-P20 / P23 / P31					
0.5 mm: +0.7°	0.5 mm: +0.7°	0.5 mm: +2.5°	0.5 mm: +1.1°	0.5 mm: +2.3°	1.0 mm: +1.1°

1.0 mm: ±2°

2.0 mm: ±4.6°

1.0 mm: ±4.5°

2.0 mm: -

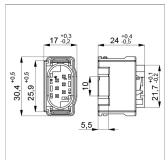
2.0 mm: ±2.4°


4.0 mm: ±6.7°

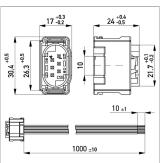


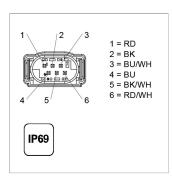
Connector System MQS











EEM-33-34

Connector kit MQS including

- 1 plug socket (female), PBT GF15, AMP P/N 1-967616-1
- 6 tinned contacts for cable cross-section area 0.25 ... 0.35 mm² (AWG 22), AMP-P/N 963727-1 or 5-962885-1
- 6 single conductor sealings AMP P/N 967067-2

Operating temp. -40 ... +120°C

P/N	Туре	
400005666	EEM-33-34	

EEM-33-24

Connector MQS AMP P/N 1-967616-1, 6-pin, PBT GF15, with lead wires 0.5 mm², PVC, 1 m, open ended

Operating temp. -40 ... +120°C Lead wires PVC, 6x0.5 mm

Lead wires	PVC, 6x0.5 mm²		
P/N	Туре	Length	
400108029	EEM-33-24	1 m	



Novotechnik Messwertaufnehmer OHG P.O.Box 4220 73745 Ostfildern (Germany) Horbstrasse 12 73760 Ostfildern (Germany) Phone +49 711 4489-0 Fax +49 711 4489-118 info@novotechnik.de www.novotechnik.de



© Nov 8, 2023