

NOVOHALL Rotary Sensor Touchless

RFE-3200 Voltage Mobile Applications











### **Special Features**

- Touchless hall technology
- Electrical range up to 360°
- 2 part design, mechanically decoupled
- High protection class IP67, IP68, IP69K
- Resolution up to 12 bit
- Wear-free
- Temperature range -40 °C to +125 °C
- One and multi-channel versions
- Optimized for use in mobile applications with highest EMC requirements such as ISO pulses and high interferences to ISO 11452 and ECE-Standard
- Suitable for safety-related applications according to DIN EN ISO 13849
- Other configurations see separate data sheets

### **Applications**

- Mobile working machines (industrial trucks, construction machinery, agricultural and forestry machinery)
- Marine applications

The 2 part design consisting of sensor and magnetic position marker offers great flexibility when mounting. The absence of shaft and bearing makes the assembly much less sensitive to axial and radial application tolerances - separate couplings are obsolete. Measurements can be made transmissively through any non-ferromagnetic material.

With its completely encapsulated electronics the sensor is perfectly suited for use in harsh environments.

Single and multi-channel versions are available and suitable for use in safety-related applications.

### Description

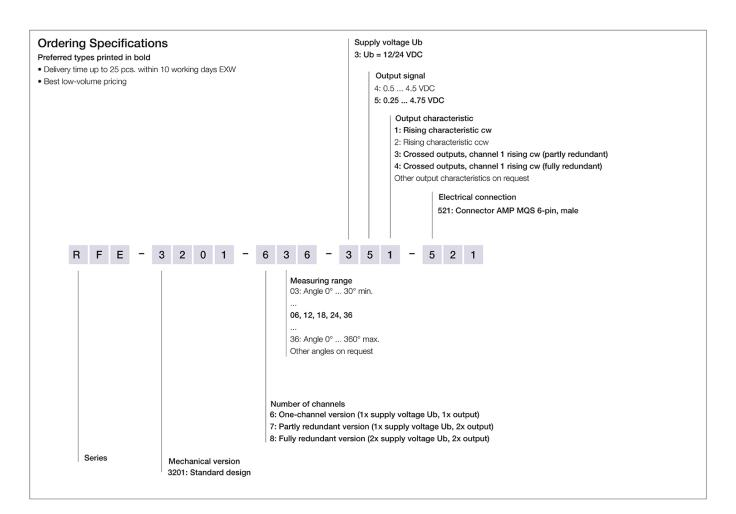
Material	Housing: high grade, temperature resistant plastic PBT GF30 with stainless steel inserts
Mounting	With 2 pan head screws M4x18 (included in delivery)
Fastening torque of mounting	max. 200 Nom
Electrical connection	6-pin MQS-connector, code A, tinned contact according to drawing AMP-114-18063-126, Index A1 (Connector: AMP P/N 1-967616-1)

### Mechanical Data

Dimensions	See dimension drawing	
Mechanical travel	continuous	
Weight	арргох. 50 g	



# Ordering Specifications

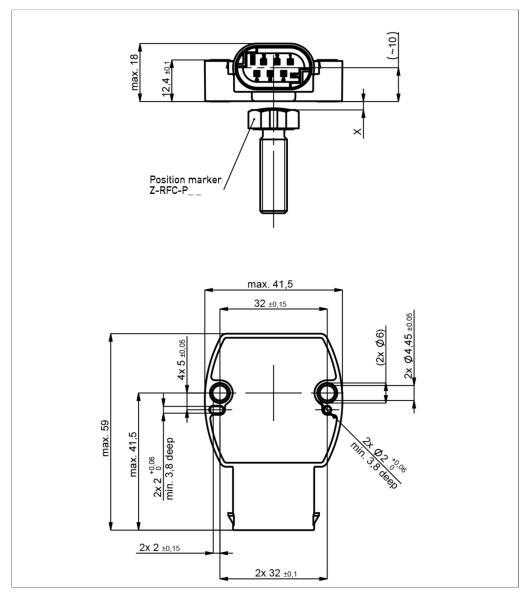


### Accessories included in delivery

• 2x Pan head screws M4x18



# Drawing



CAD data see www.novotechnik.de/en/download/caddata/



When the marking of the position marker points towards the connector, the sensor is near the electrical center position (index position).



# **Technical Data**

Туре	RFE-323521
iypo	Analog voltage
Output signal	0.25 4.75 V
Catput digital	0.5 4.5 V
Load	≥ 10 kΩ
Number of channels	1/2
Diagnosis	activated (in case of error, output signal is outside of the plausible signal range)
Update rate	typ. 3.4 kHz
Measuring range	0 30° up to 0 360° in 10°-steps
Independent linearity	≤±0.5 %FS
Resolution	12 bits
Repeatability	typ. ≤ ±0.1°
Hysteresis	yp. < ±0.1°
,	Only measuring range 360°; typ. < 0.25° (lower hysteresis on request)
Temperature error	Measuring range 30 170°: typ. ±1.0 %FS, Measuring range ≥ 180°: typ. ±0.5 %FS
Supply voltage Ub	12/24 VDC (8 34 VDC)
Current consumption w/o load	typ. 12 mA per channel
Overvoltage protection	60 VDC (10 min.)
Polarity protection	yes (supply lines and outputs)
Short circuit protection	yes (vs. GND and supply voltage Ub)
Insulation resistance (500 VDC)	≥ 10 MΩ
Environmental Data	
Max. operational speed	Mechanically unlimited
Vibration IEC 60068-2-6	20 g, 5 2000 Hz, Amax = 0.75 mm
Shock IEC 60068-2-27	50 g, 6 ms
Protection class ISO 20653	IP67 / IP68 / IP69K
Operating temperature	-40 +125°C*
	* The max. operating temperature depends on supply voltage Ub (see temp.diagram)
Life	Mechanically unlimited
Functional safety	Suitable for safety-related applications according to ISO 13849 after customer validation.
	Further safety data ( DCavg) and support for functional safety are available on request.
MTTF (IEC 60050)	766 years (one-channel), 488 years (partly redundant, per channel) or 383 years (fully redundant, per channel)
MTTFd (EN ISO 13849-1 parts count	1533 years (one-channel), 977 years (partly redundant, per channel) or 767 years (fully redundant, per channel)
method, w/o load)	
MTTFd-certificate	https://www.novotechnik.de/en/downloads/certificates/mttfd-certificates/
Traceability	Serial number on type labeling: production batch of the sensor assembly and relevant sensor components
Conformity/Approval	CE, UKCA, E1 see https://www.novotechnik.de/en/downloads/certificates/declarations-of-conformity-eu/uk
	WEEE see https://www.novotechnik.de/en/downloads/certificates/eu-directive-weee/
EMC Compatibility	
ISO 10605 ESD (Handling/Component)	8 kV / 15 kV
ISO 11452-2 Radiated HF-fields	100 V/m
ISO 11452-5 Radiated HF-Fields, stripline	200 V/m
CISPR 25 Radiated emission	Level 5
ISO 7637-2 Transient Emissions	Level 3
ISO 7637-2 Pulses on supply lines	(1, 2a, 2b, 3a, 3b, 4, 5) Level 4
ISO 7637-3 Pulses on output lines	Level 4
EN 13309 Construction machinery	
Emission/Immunity E1	acc. to ECE-R10
ISO 13766-1/-2 Construction machinery	Any multi-channel version

FS = Full scale: Signal span according to electrical measuring range



Connection Assignment

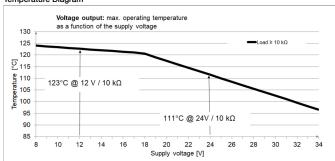
Signal	Connector	Connector	Connector	
	code 5	code 5	code 5	
	One-channel	Partly redundant	Fully redundant	
Supply voltage Ub 1	Pin 1	Pin 1	Pin 1	
GND 1	Pin 2	Pin 2	Pin 2	
Signal output 1	Pin 4	Pin 4	Pin 4	
Signal output 2	=	Pin 3	Pin 3	
Supply voltage Ub 2	-	-	Pin 6	
GND 2	-	-	Pin 5	
Not assigned	Pin 3, Pin 5, Pin 6	Pin 5, Pin 6	-	






# **Technical Data** Output Characteristics


### Temperature Diagram




### Output characteristic



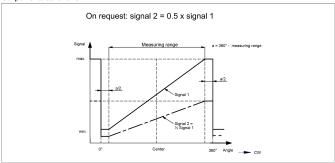
### Output characteristic



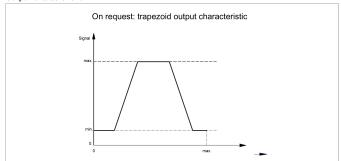
### Output characteristic



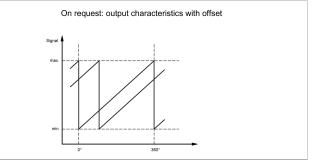
### Output characteristic



### Output characteristic

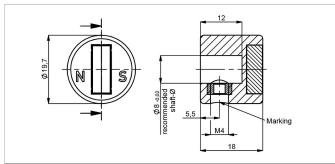


### Output characteristic









Position marker for fixation with threaded pin M4 (included in delivery)

Caution: For orientation of the output

characteristic please follow the user manual of

the position marker!

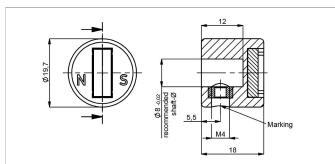
Material PA6-GF Max. permitted  $\pm 3 \text{ mm}$ 

radial offset

Operating temp. -40 ... +125°C P/N Pack. unit [pcs]

400056074 400056085 25





### Z-RFC-P43

Position marker for fixation with threaded pin M4 (included in delivery)

Caution: For orientation of the output

characteristic please follow the user manual of

the position marker! Material PA6-GF

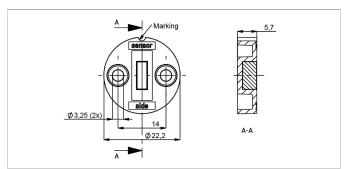
Max. permitted ± 3 mm

radial offset

Operating temp. -40 ... +125°C

P/N Pack. unit [pcs] 400105041 400105042 25





### Z-RFC-P30

Position marker for frontal fixation with 2 cylinder

screws M3x8 (included in delivery).

PBT-GF

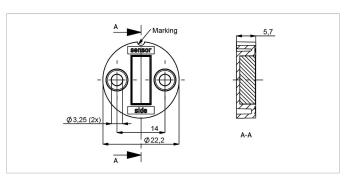
Max. permitted ± 1.5 mm

radial offset

Operating temp. -40 ... +125°C

P/N Pack. unit [pcs] 400056086 400056087





Position marker for frontal fixation with 2 cylinder

screws M3x8 (included in delivery).


Material PBT-GF Max. permitted ± 3 mm

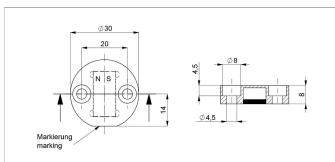
radial offset

-40 ... +125°C

Operating temp. P/N Pack. unit [pcs] 400056088 400056089







### Z-RFC-P22

Position marker for frontal fixation with 2 cylinder head screws M4x20 (with screw lock, included in

Attention: Closed side of position marker faces the active side of sensor.

Material

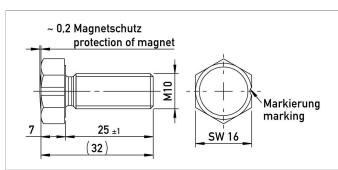
Aluminium, anodized ± 4 mm

Max. permitted radial offset

Operating temp. -40 ... +125°C

P/N Pack. unit [pcs] 400106735





### Z-RFC-P18

400106736

Screw position marker M10 x 25 mm, similar

DIN 933, magnet potted

Material Aluminium, anodized

25

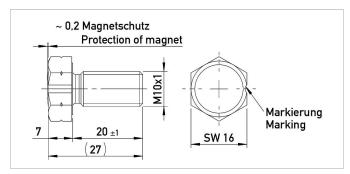
Max. permitted ± 3 mm

radial offset

Operating temp. -40 ... +125°C

P/N Pack. unit [pcs] 400104756 400104757 25





### Z-RFC-P28

Screw position marker M10x1 x 20 mm, similar

DIN 933, magnet potted

Material Aluminium, anodized ± 3 mm

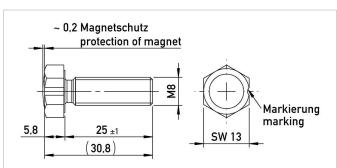
Max. permitted

radial offset

Operating temp. -40 ... +125°C

P/N Pack. unit [pcs] 400108462 400108463 25





Screw position marker M8 x 25 mm, similar DIN 933/ISO 4017, magnet potted Material Aluminium, anodized

Max. permitted ± 1.5 mm

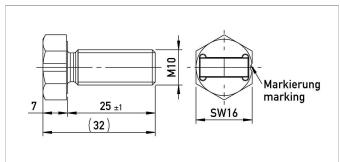
radial offset

Operating temp. -40 ... +125°C P/N Pack. unit [pcs]

400104754 400104755 25







### Z-RFC-P20

Screw position marker M10 x 25 mm, similar

DIN 933

Material Aluminium, anodized

Max. permitted ±

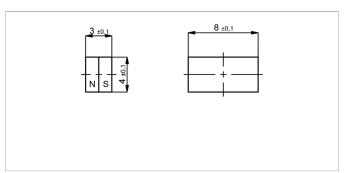
radial offset

Operating temp. -40 ... +125°C

P/N Pack. unit [pcs]

400104758 1 400104759 25





### Z-RFC-P03

Magnet for direct application onto customer's shaft (see user manual).

We recommend mounting on non-magnetizable materials, otherwise the specified working distances will vary (e.g. reduction of approx. 20% with axial mounting on a magnetizable shaft).

Max. permitted ± 1.5 mm

radial offset

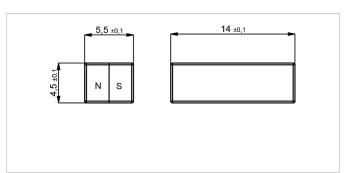
Operating temp. -40 ... +125°C

 P/N
 Pack. unit [pcs]

 400005658
 1

 400056081
 50





### Z-RFC-P04

Magnet for direct application onto customer's shaft (see user manual).

We recommend mounting on non-magnetizable materials, otherwise the specified working distances will vary (e.g. reduction of approx. 20% with axial mounting on a magnetizable shaft).

Max. permitted ± 3 mm

radial offset

Operating temp. -40 ... +125°C

P/N Pack. unit [pcs]

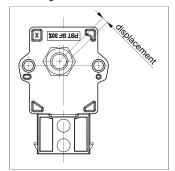
40005659 1 400056082 50



### Working Distances Position Markers [mm] - One-channel Versions

Z-RFC-P03	Z-RFC-P04	Z-RFC-P18 / I	P28 Z-RFC-P19	Z-RFC-P20	Z-RFC-P22	Z-RFC-P23	Z-RFC-P30	Z-RFC-P31	Z-RFC-P43
0.4 1.9	2 4.7	0 4	0 1.8	2 4.7	4.1 8.9	2 4.7	0.4 1.9	2 4.7	0 2.4
Madda Diata	Desition Mont	ana (mana) . Da alum	dant Vanciona						
Working Distar	nces Position Mark	ers [mm] - Redun	dant Versions						
Working Distar Z-RFC-P03	z-RFC-P04		dant Versions P28 Z-RFC-P19	Z-RFC-P20	Z-RFC-P22	Z-RFC-P23	Z-RFC-P30	Z-RFC-P31	Z-RFC-P43

### Lateral Magnet Offset



Lateral magnet offset will cause additional linearity error. The angle error, which is caused by radial displacement of sensor and position marker depends on the used position marker or magnet.

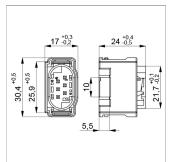
### Additional Linearity Error at Radial Displacement - One-channel Versions

Z-RFC-P02 / P04 / P08	Z-RFC-P41 / P43 / P47	Z-RFC-P03 / P30	Z-RFC-P18 / P28	Z-RFC-P19	Z-RFC-P22
Z-RFC-P20 / P23 / P31					
0.5 mm: ±0.4°	0.5 mm: ±0.4°	0.5 mm: ±1.4°	0.5 mm: ±0.7°	0.5 mm: ±1.3°	1.0 mm: ±0.8°
1.0 mm: ±1.1°	1.0 mm: ±1.1°	1.0 mm: ±3.7°	1.0 mm: ±1.3°	1.0 mm: ±2.6°	2.0 mm: ±1.8°
2.0 mm: ±3.5°	2.0 mm: ±3.5°	2.0 mm: -	2.0 mm: ±3.3°	2.0 mm: -	4.0 mm: ±5.4°
	·	dant Versions			
Z-RFC-P02 / P04 / P08	Z-RFC-P41 / P43 / P47	Z-RFC-P03 / P30	Z-RFC-P18 / P28	Z-RFC-P19	Z-RFC-P22
Z-RFC-P02 / P04 / P08 Z-RFC-P20 / P23 / P31	Z-RFC-P41 / P43 / P47		Z-RFC-P18 / P28	Z-RFC-P19	Z-RFC-P22
	Z-RFC-P41 / P43 / P47  0.5 mm: ±0.7°		Z-RFC-P18 / P28 0.5 mm: ±1.1°	<b>Z-RFC-P19</b> 0.5 mm: ±2.3°	<b>Z-RFC-P22</b> 1.0 mm: ±1.1°
		Z-RFC-P03 / P30			

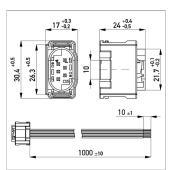


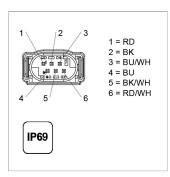
## **Connector System MQS**











### EEM-33-34

Connector kit MQS including

- 1 plug socket (female), PBT GF15, AMP P/N 1-967616-1
- 6 tinned contacts for cable cross-section area 0.25 ... 0.35 mm² (AWG 22), AMP-P/N 963727-1 or 5-962885-1
- 6 single conductor sealings AMP P/N 967067-2

Operating temp. -40 ... +120°C

P/N	Туре	
400005666	EEM-33-34	

### EEM-33-24

Connector MQS AMP P/N 1-967616-1, 6-pin, PBT GF15, with lead wires 0.5 mm², PVC, 1 m, open ended

Operating temp. -40 ... +120°C Lead wires PVC, 6x0.5 mm

Lead Wires	PVC, 6X0.5 N	nm²
P/N	Туре	Length
400108029	EEM-33-24	1 m



Novotechnik Messwertaufnehmer OHG P.O.Box 4220 73745 Ostfildern (Germany) Horbstrasse 12 73760 Ostfildern (Germany) Phone +49 711 4489-0 Fax +49 711 4489-118 info@novotechnik.de www.novotechnik.de



© Nov 8, 2023